TELEFONICA BRASIL S.A. Form 6-K August 08, 2016

UNITED STATES SECURITIES AND EXCHANGE COMMISSION Washington, D.C. 20549 FORM 6-K

REPORT OF FOREIGN PRIVATE ISSUER PURSUANT TO RULE 13a-16 OR 15d-16 UNDER THE SECURITIES EXCHANGE ACT OF 1934

For the month of August, 2016

Commission File Number: 001-14475

TELEFÔNICA BRASIL S.A. (Exact name of registrant as specified in its charter)

TELEFONICA BRAZIL S.A. (Translation of registrant's name into English)

Av. Eng° Luís Carlos Berrini, 1376 - 28° andar São Paulo, S.P. Federative Republic of Brazil (Address of principal executive office)

Indicate by check mark whether the registrant files or will file annual reports under cover of Form 20-F or Form 40-F:

Form 20-F X Form 40-F

Indicate by check mark if the registrant is submitting the Form 6-K in paper as permitted by Regulation S-T Rule 101(b)(1):

Yes No X

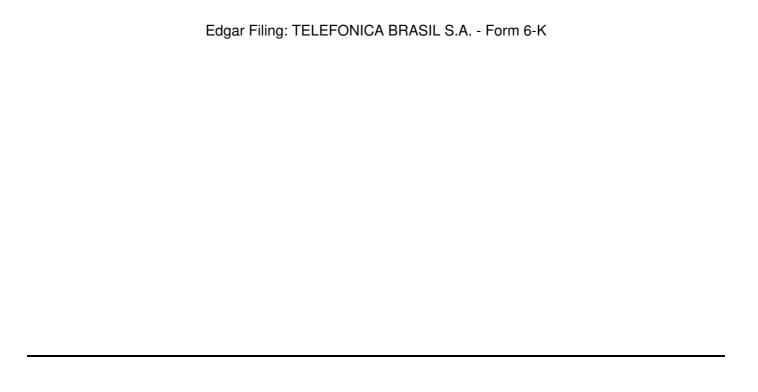
Indicate by check mark if the registrant is submitting the Form 6-K in paper as permitted by Regulation S-T Rule	;
101(b)(7):	

Yes No X

TELEFÔNICA BRASIL S.A.

QUARTERLY INFORMATION

JUNE 30, 2016



São Paulo Corporate Towers

Av. Presidente Juscelino Kubitschek, 1.909

Vila Nova Conceição

04543-011 - São Paulo - SP - Brasil

Tel: +55 11 2573-3000

ey.com.br

A free translation from Portuguese into English of Independent Auditor's Report on interim financial information prepared in Brazilian currency in accordance with accounting practices adopted in Brazil and International Financial Reporting Standards (IFRS) issued by the International Accounting Standards Board (IASB)

Independent auditor's report on interim financial information

To Shareholders, Board of Directors and Officers

Telefônica Brasil S.A.

São Paulo - SP

We have reviewed the individual and consolidated interim financial information of Telefônica Brasil S.A., ("Company"), contained in the Quarterly Information Form (Informações Trimestrais - ITR) for the quarter ended on June 30, 2016, which comprise the balance sheet as of June 30, 2016 and the related statements of income and of comprehensive income for the three-month and six-month period ended on June 30, 2016, and changes in equity and of cash flows for the six-month period then ended, including other explanatory information.

Management is responsible for the preparation of the individual and consolidated interim financial information in accordance with Accounting Standard CPC 21 (R1) Interim Financial Reporting (*Demonstração Intermediária*) issued by *Comitê de Pronunciamentos Contábeis* - CPC and with IAS 34 – Interim Financial Reporting, issued by the International Accounting Standards Board (IASB), as well as for the presentation of this information in conformity with the standards issued by the Brazilian Securities and Exchange Commission (CVM) applicable to the preparation of Quarterly Information Form (ITR). Our responsibility is to express a conclusion on this interim financial information based on our review.

Scope of review

We conducted our review in accordance with Brazilian and International Standards on Review Engagements (NBC TR 2410 - *Revisão de Informações Intermediárias Executada pelo Auditor da Entidade* and ISRE 2410 - Review of Interim Financial Information Performed by the Independent Auditor of the Entity, respectively). A review of interim financial information consists of making inquiries, primarily of persons responsible for financial and accounting matters, and applying analytical and other review procedures. A review is substantially less in scope than an audit conducted in accordance with auditing standards and consequently does not enable us to obtain assurance that we would become aware of all significant matters that might be identified in an audit. Accordingly, we do not express an audit opinion.

Conclusion on the individual and consolidated interim financial information

Based on our review, nothing has come to our attention that causes us to believe that the individual and consolidated interim financial information included in the Quarterly Information Form (ITR) referred to above were not prepared, in all material respects, in accordance with CPC 21 (R1) and IAS 34 applicable to the preparation of the Quarterly Information Form (ITR), and presented consistently with the rules issued by the Brazilian Securities and Exchange Commission (CVM).

São Paulo Corporate Towers

Av. Presidente Juscelino Kubitschek, 1.909

Vila Nova Conceição

04543-011 - São Paulo - SP - Brasil

Tel: +55 11 2573-3000

ey.com.br

Other matters

Statements of value added

We have also reviewed the individual and consolidated interim Value Added Statement for the six-month period ended on June 30, 2016, prepared under management's responsibility, whose presentation in the interim financial information is required by the rules issued by the Brazilian Securities and Exchange Commission (CVM) applicable to preparation of the Quarterly Information Form (ITR), and as supplementary information under IFRS, which do not require Value Added Statement presentation. This statement has been subject to the same review procedures previously described and, based on our review, nothing has come to our attention that causes us to believe that it is not fairly presented, in all material respects, in relation to the overall accompanying interim financial information.

São Paulo, July 25, 2016.

ERNST & YOUNG
Auditores Independentes S.S.
CRC-2SP015199/O-6

Luiz Carlos Passetti
Contador CRC-1SP144343/O-3

Edgar Filing: TELEFONICA BRASIL S.A. - Form 6-K

TELEFÔNICA BRASIL S.A. Balance Sheets At June 30, 2016 and December 31, 2015 (In thousands of reais)

pledged as

ASSETS	Note	Comp 06.30.16	oany 12.31.15	Consol 06.30.16		LIABILITIES AND SHAREHOLDERS' EQUITY	Note	Company 06.30.16	12
Current assets		17,576,182	15,185,519	18,541,442	17,909,303	Current liabilities		18,706,671	15,94
Cash and cash equivalents	4	5,063,123	4,206,595	5,675,712	5,336,845	Personnel, social charges and benefits	14	765,811	52
Trade accounts receivable, net	5	8,201,726	7,000,379	8,586,366	8,285,319	Trade accounts payable	15	7,405,874	7,49
Inventories, net	6	438,128	558,264	478,512	603,631	Taxes, charges and contributions	16	1,505,615	1,17
Taxes recoverable	7.1	2,128,408	2,164,544	2,172,151	2,521,292	Dividends and interest on equity	17	4,214,731	2,20
Judicial deposits and garnishments		263,895	235,343	263,928	235,343	Provisions and contingencies	18	1,008,714	89
Prepaid expenses	9	838,045	317,325	853,030	356,446	Deferred revenues	19	454,075	56
Dividends an interest on equity	d 17	18,156	18,645	-	489	Loans, financing, financial lease and contingent consideration	20	1,521,326	1,81
Derivative transactions	33	78,750	81,306	78,750	81,306	Debentures	20	122,343	12
Other assets	10	545,951	603,118	432,993	488,632	Derivative transactions	33	184,992	15
Non-current assets		83,683,674	82,387,176	83,006,119	83,775,761	Other liabilities	21	1,523,190	1,00
Short-term investments		97,626	90,863	97,636	109,864	Non-current liabilities		14,233,419	13,05

TOTAL		101,259,856	97,572,695	101,547,561	101,685,064	TOTAL		101,259,856	97,57
						proposed Retained earnings	22		
						income Additional dividend	22	_	1,28
						Other comprehensive	22	(571)	2
						interest		/E74\	,
						acquisition of equity		(- 5,555)	(,
						Premium on	22	(75,388)	
						Income Reserves	22	2,415,453	,
						Capital reserves	22		-
						Equity Capital	22		-
								68,319,766	
						benefits plans Other liabilities	21	272,740	66
assets, net						post-retirement			
net Intangible	13	44,813,113	29,997,540	45,026,668	45,607,191	Liabilities for	32	80,465	7
plant and equipment,						transactions			
Property,	12	30,248,885	22,019,076	30,313,493	30,476,765		33	61,417	3
Investments	11		24,342,692	87,680		Debentures	20	, ,	-
						financial lease and contingent consideration			
Other assets	10	55,137	55,228	55,935	62,799	Loans, financing,	20	3,553,454	3,14
Derivative transactions	33	179,374	417,558	179,374	417,558	Deferred revenues	19	438,553	35
Prepaid expenses	9	27,909	28,632	29,697		Provisions and contingencies	18		
deposits and garnishments									
taxes Judicial	8	5,714,185	4,880,489	5,785,751	5,518,120	Deferred taxes	7.2	-	15
Deferred	7.2	457,372	-	609,588	711,590	Taxes, charges and contributions	16	58,695	5
net Taxes recoverable	7.1	551,605	337,477	552,807	409,653	Trade accounts payable	15	67,742	
accounts receivable,						charges and benefits			
collateral Trade	5	164,173	217,621	267,490	330,451	Personnel, social	14	27,562	1

ASSETS

LIABILITIES AND

EQUITY



TELEFÔNICA BRASIL S. A. Income Statements
For the three- and six-month periods ended June 30, 2016 and 2015
(In thousands of reais)


Preferred shares

			Com	pany		
		Three-month periods Six-month periods				Three-m
	Note		ded 06.30.15	end 06.30.16		e 06.30.1
	NOLE	00.30.10	00.30.13	00.30.10	00.30.13	00.30.
Operating revenue, net	23	9,912,641	8,414,876	18,270,754	16,836,157	10,510,04
Cost of sales and services	24	(5,007,150)	(4,303,895)	(9,164,401)	(8,592,857)	(5,300,26
Gross profit		4,905,491	4,110,981	9,106,353	8,243,300	5,209,78
Operating income (expenses)		(3,931,561)	(3,269,175)	(6,656,268)	(6,517,559)	(3,962,77
Selling expenses	24	,	(2,686,978)	,	, ,	•
General and administrative expenses	24	, ,	(456,692)			
Other operating income	25	89,265	•	,	,	,
Other operating expenses	25	(247,782)	(256,443)	(484,150)	(514,397)	(248,74
Operating income		973,930	841,806	2,450,085	1,725,741	1,247,01
Financial income	26	699,109	, ,		2,181,793	722,43
Financial expenses	26	(1,027,368)	(1,512,814)			(1,028,49)
Equity pickup	11	194,369	123,002	450,380	327,452	47
Income before taxes		840,040	1,020,213	2,275,759	1,860,642	941,42
Income and social contribution taxes	27	(140,544)	(150,397)	(358,033)	(411,107)	(241,93
Net income for the period		699,496	869,816	1,917,726	1,449,535	699,49
Basic and diluted earnings per share (in R\$) Common shares	28	0.39	0.56	1.07	1.05	

28

0.43 0.62 1.17

1.16



TELEFÔNICA BRASIL S.A. Statements of Changes in Shareholders' Equity Six-month periods ended June 30, 2016 and 2015 (In thousands of reais)

			Capital re	eserv
	Capital	Premium on acquisition of interest	Otner capital	Trea Sh
Balances as of December 31, 2014	37,798,110	(70,448)	2,799,004	(112
Additional dividends proposed for year 2014	-	-	-	
Expired equity instruments PIR I (Corporate Income Tay Poture) Adjustment Tay incertives	-	-	-	
DIPJ (Corporate Income Tax Return) Adjustment - Tax incentives Cancellation of treasury shares, according to EGM of March 12, 2015	-	_	(112,107)	112
Capital increase - EGM of April 28, 2015	15,812,000	_	(112,107)	112
Direct costs on capital increases (net of taxes), according to EGM of		_	(62,812)	
April 28, 2015		_	(02,012)	
Capital increase - EGM of April 30, 2015	295,285	-	-	
Direct costs on capital increases (net of taxes), according to EGM of April 30, 2015	-	-	(3,776)	
Capital increase - merger of shares in GVTPart – EGM of May 28, 201	5 9,666,021	-	(1,188,707)	
Dissenters' right - Acquisition of GVTPart.	-	-	-	(86
Other comprehensive income	-	-	-	
Net income for the period	-	-	-	
Interim interest on equity Interim dividends	-	- -	-	
Balances as of June 30, 2015	63,571,416	(70,448)	1,431,602	(86
Expired equity instruments	-	-	-	
DIPJ (Corporate Income Tax Return) Adjustment - Tax incentives	-	-	-	
Direct costs on capital increases (net of taxes), according to EGM of April 28, 2015	-	-	4,155	
Dissenters' right - Acquisition of GVTPart.	-	-	-	(1
Premium on acquisition of equity interest by TData	-	(4,940)	-	
Other comprehensive income	-	-	-	
Net income for the period Income allocation:	-	-	-	
Legal reserve	-	_	_	
Interim interest on equity	-	-	-	
Expansion and modernization reserve	-	-	-	
Additional dividend proposed Balances as of December 31, 2015	- 63,571,416	- (75,388)	- 1,435,757	(87

Additional dividends proposed for year 2015	-	-	-	
Expired equity instruments	-	-	-	
DIPJ (Corporate Income Tax Return) Adjustment - Tax incentives	-	-	-	
Other comprehensive income	-	-	-	
Net income for the period	-	-	-	
Interim interest on equity	-	-	-	
Balances as of June 30, 2016	63.571.416	(75.388)	1.435.757	(87

TELEFÔNICA BRASIL S. A. Statements of Comprehensive Income For the three- and six-month periods ended June 30, 2016 and 2015 (In thousands of reais)

	Company					
	Three-month periods ended					ded
	06.30.16	06.30.15	06.30.16	06.30.1		
Net income for the year	699,496	869,816	1,917,726	1,449,53		
Unrealized gains (losses) on investments available for sale Taxes on unrealized gains (losses) on investments available for sale	66 (23) 43	(70)	` 58	26		
Gains (losses) on derivative transactions Taxes on gains (losses) on derivative transactions	6,141 (2,088) 4,053	(1,090)	5,874	35		
Cumulative translation adjustments (CTA) on foreign currency transactions	(10,311)	423	(14,522)	5,21		
Other net comprehensive income to be reclassified into income in subsequent periods	(6,215)	2,675	(26,039)	4,00		
Gains (losses) on derivative transactions Taxes on gains (losses) on derivative transactions	-	(945,914) 321,611 (624,303)	-	(336,129 114,28 (221,842		
Losses on other comprehensive income (loss)	-	-				
Interest in comprehensive income of subsidiaries	-	(580)	-	(580		
Other net comprehensive income to be not reclassified into income in subsequent periods	-	(624,883)	-	(222,42		
Comprehensive income for the period, net of taxes	693,281	247,608	1,891,687	1,231,11		
Basic and diluted earnings per share (in R\$) Common shares Preferred shares	0.39 0.42					

TELEFÔNICA BRASIL S.A. Statements of Cash Flows Six-month periods ended June 30, 2016 and 2015 (In thousands of *Reais*)

	06.30.16	06.
Total cash generated from operating activities	4,070,188	2,721,
Expenses (incomes) not representing changes in cash	6,859,295	6,11
Income before taxes	2,275,759	1,86
Depreciation and amortization	3,389,592	2,81
Foreign exchange gain (losses) on loans	13,739	(141
Currency variations gain (losses)	239,156	16
Equity pick-up	(450,380)	(327
Losses (gains) on write-off/disposal of property	(452,157)	2
Estimated impairment losses on accounts receivable	577,628	543
Provision for (reversal from) suppliers	318,334	32
Write-off and reversal of estimated losses from impairment and obsolescence of inventories	(19,774)	(15
Pension plans and other post-retirement benefits	(4,788)	2
Provisions for tax, labor, civil and regulatory contingencies	496,186	41:
Interest expenses	507,652	41:
Other	(31,652)	29
Increase or decrease in operating assets and liabilities	(2,789,107)	(3,396
Increase or decrease in operating assets and liabilities Trade Accounts receivable	(2,789,107) (608,191)	(3,396 (664
·	• • •	-
Trade Accounts receivable	(608,191)	(664
Trade Accounts receivable Inventories	(608,191) 139,910	(664 (156
Trade Accounts receivable Inventories Taxes recoverable	(608,191) 139,910 2,918	(664 (156 (100
Trade Accounts receivable Inventories Taxes recoverable Prepaid expenses	(608,191) 139,910 2,918 (381,424)	(664 (156 (100
Trade Accounts receivable Inventories Taxes recoverable Prepaid expenses Other current assets	(608,191) 139,910 2,918 (381,424) 31,723	(664 (156 (100 (446
Trade Accounts receivable Inventories Taxes recoverable Prepaid expenses Other current assets Other non-current assets	(608,191) 139,910 2,918 (381,424) 31,723 30,565	(664 (156 (100 (446 (131
Trade Accounts receivable Inventories Taxes recoverable Prepaid expenses Other current assets Other non-current assets Personnel, social charges and benefits	(608,191) 139,910 2,918 (381,424) 31,723 30,565 67,253	(664 (156 (100 (446 (131 (141
Trade Accounts receivable Inventories Taxes recoverable Prepaid expenses Other current assets Other non-current assets Personnel, social charges and benefits Trade accounts payable	(608,191) 139,910 2,918 (381,424) 31,723 30,565 67,253 (655,123)	(664 (156 (100 (446 (131 (141 (277
Trade Accounts receivable Inventories Taxes recoverable Prepaid expenses Other current assets Other non-current assets Personnel, social charges and benefits Trade accounts payable Taxes, charges and contributions	(608,191) 139,910 2,918 (381,424) 31,723 30,565 67,253 (655,123) (118,816)	(664 (156 (100 (446 (131 (141 (277 (186
Trade Accounts receivable Inventories Taxes recoverable Prepaid expenses Other current assets Other non-current assets Personnel, social charges and benefits Trade accounts payable Taxes, charges and contributions Interest paid	(608,191) 139,910 2,918 (381,424) 31,723 30,565 67,253 (655,123) (118,816) (446,340)	(664 (156 (100 (446 (131 (141 (277 (186
Trade Accounts receivable Inventories Taxes recoverable Prepaid expenses Other current assets Other non-current assets Personnel, social charges and benefits Trade accounts payable Taxes, charges and contributions Interest paid Income and social contribution taxes paid	(608,191) 139,910 2,918 (381,424) 31,723 30,565 67,253 (655,123) (118,816) (446,340) (157,831)	(664 (156 (100 (446 (131 (141 (277 (186 (402
Trade Accounts receivable Inventories Taxes recoverable Prepaid expenses Other current assets Other non-current assets Personnel, social charges and benefits Trade accounts payable Taxes, charges and contributions Interest paid Income and social contribution taxes paid Other current liabilities	(608,191) 139,910 2,918 (381,424) 31,723 30,565 67,253 (655,123) (118,816) (446,340) (157,831) (302,811)	(664 (156 (100 (446 (131 (141 (277 (186 (402 (655 (241

Company

Cash from disposal of property, plant and equipment Acquisition of company, net of cash and cash equivalents acquired of R\$399,241 Capital increase in subsidiary	765,208 -	(8,903 (2,766
Redemption of (investment in) judicial deposits Dividends and interest on equity received Net receipt of derivative contracts on acquisition of company	(100,252) 389,395	(66 698 682
Cash and cash equivalents for incorporation Total cash generated by (used in) financing activities	358,579 (1,529,232)	
Repayment of loans, financing and debentures Raising of loans and debentures	(1,461,168)	(1,266 1
Net receipt (payment) of derivative contracts Payments referring to grouping of shares Payment of dividends and interest on equity	(66,983) (164) (917)	
Capital increase Direct costs of capital increase	-	16,10
Increase (decrease) in cash and cash equivalents	856,528	2,55
Cash and cash equivalents at the beginning of the period Cash and cash equivalents at the end of the period	4,206,595 5,063,123	
Change in cash and cash equivalents in the period	856,528	2,55

TELEFÔNICA BRASIL S.A. **Statements of Value Added** Six-month periods ended June 30, 2016 and 2015 (In thousands of Reais)

Return on equity

	Com 06.30.16	pany 06.30.15	Consolid .15 06.30.16		
Revenues Sales of goods and services Other incomes	25,196,800 25,291,571 482,857	•	28,601,572 608,480	25, 25,	
Estimated impairment losses from trade accounts receivable	(577,628)	(543,545)	(661,433)	(6	
Inputs purchased from third parties	(8,785,611)	(8.942.918)	(10,006,992)	(9,9	
Cost of goods and products sold and services rendered	(4,926,792)	• • •	(5,925,740)	(5,5	
Materials, electric energy, third-party services and other expenses	(4,331,613)	(4,142,841)	(4,559,399)	(4,3	
Asset Loss/Recovery	472,794	(17,125)	478,147	(
Gross value added	16,411,189	13,952,482	18,541,627	15,	
Withholdings	(3,389,592)	(2,810,898)	(3,866,606)	(3,0	
Depreciation and amortization	(3,389,592)	(2,810,898)	• • •	(3,0	
Net value added produced	13,021,597	11,141,584	14,675,021	12,	
Value added received in transfer	1,897,090	2,509,245	1,521,357	2,	
Equity pick-up	450,380	327,452	724		
Financial income	1,446,710	2,181,793	1,520,633	2,	
Total value added for distribution	14,918,687	13,650,829	16,196,378	14,	
Value Added Distribution	(14,918,687)	(13,650,829)	(16,196,378)	(14,8	
Personnel, social charges and benefits	(1,834,805)	(1,381,041)	(2,144,764)	(1,5	
Direct compensation	(1,293,080)	(988,852)	(1,510,710)	(1,1	
Benefits	(454,460)	(327,772)	(532,573)	(3	
FGTS (unemployment compensation fund)	(87,265)	(64,417)	(101,481)	(
Taxes, charges and contributions	(7,942,995)	(7,480,692)	,	(8,0	
Federal		,	(2,682,492)	(2,7	
State	, , ,	, , ,	(5,966,447)	(5,2)	
Municipal Patron and trial and transfer and trial	(39,814)	(31,968)	, , ,	(0.7	
Return on third-party capital	(3,223,161)		(3,411,806)	(3,7	
Interest	(2,044,709)	, ,	(2,112,815)	(2,6	
Rental Return on equity	(1,178,452)	, ,	(1,298,991)	(1,0	

A free translation from Portuguese into English of Independent Auditor's Report on interim financial information prepared to the property of the contract of t

(1,917,726) (1,449,535) (1,917,726) (1,449,535)

Retained earnings

(1,917,726) (1,449,535) (1,917,726) (1,449,535)

_				• •	_	•
-	Into	$n_{1}n_{2}$	1 L/14	2011	<u>.</u>	^
16	16:10		a Bra	1511		н.

NOTES TO THE QUARTERLY FINANCIAL STATEMENTS

Six-month period ended June 30, 2016

(In thousands of *Reais*, unless otherwise stated)

1) THE COMPANY AND ITS OPERATIONS

a) Background Information

Telefônica Brasil S.A. ("Company" or "Telefônica Brasil"), is a publicly-traded corporation operating in telecommunication services and in the performance of activities that are necessary or useful in the rendering of such services, in conformity with the concessions and authorizations it has been granted. The Company, headquartered at Avenida Engenheiro Luiz Carlos Berrini, No. 1376, in the city and State of São Paulo, Brazil, is a member of the Telefónica Group ("Group"), the telecommunications industry leader in Spain, also present in several Europe and Latin America countries.

At June 30, 2016 and December 31, 2015, Telefónica S.A. ("Telefónica"), the Group holding company based in Spain, held a total direct and indirect interest in the Company of 73.58%, including treasury shares (Note 22).

The Company is listed in the Brazilian Securities and Exchange Commission ("CVM") as a Publicly-Held company under Category A (issuers authorized to trade any marketable securities), and has shares traded on the São Paulo Stock Exchange ("BM&FBovespa"). The Company is also listed in the US Securities and Exchange Commission ("SEC"), of the United States of America, and its American Depositary Shares ("ADSs") are classified in level II, backed only by preferred shares, and traded in the New York Stock Exchange ("NYSE").

b) Operations

The Company is primarily engaged in rendering land-line telephone and data services in the State of São Paulo, under Fixed Switched Telephone Service ("STFC") concession agreement, and Multimedia Communication Service ("SCM", data communication, including broadband internet) authorization, respectively.

The Company is the grantee on an STFC concession to render land-line services in the local network and national long distance calls originated in sector 31 of Region III, which comprises the state of São Paulo (except for cities within sector 33) and has authorization for land-line calls originated in Regions I and II, as established in the General Concession Plan ("PGO").

The Company is also authorized to render other telecommunications services, such as SMP (Personal Communication Services) and SEAC (Conditional Access Audiovisual Services), especially by means of DTH and cable technologies.

With the incorporation of GVT Part. (note 1c)), the Company started to operate in the provision of STFC, SCM and pay TV ("SEAC") throughout the Brazilian territory.

In accordance with the service concession agreement, every two years, during the agreement's 20-year term, the Company shall pay a fee equivalent to 2% of its prior-year STFC revenues, net of applicable taxes and social contribution taxes (Note 21). The Company's current STFC concession agreement is valid until December 31, 2025.

In accordance with the SMP authorization agreements, every two years, after the first renewal of these agreements, the Company shall pay a fee equivalent to 2% of its prior-year revenues, net of applicable taxes and social contribution taxes, related to the application of Basic and Alternative Services Plans (Note 21). These agreements can be extended only once for a term of 15 years.

Service concessions and authorizations are granted by ANATEL, under the terms of Law No. 9472 of July 16, 1997 - General Telecomunication Law ("Lei Geral das Telecomunicações" - LGT), amended by Laws No. 9986, of July 18, 2000, and No. 12485, of September 12, 2011. Operation of such concessions is subject to supplementary regulations and plans.

Telefônica Brasil S. A.

NOTES TO THE QUARTERLY FINANCIAL STATEMENTS

Six-month period ended June 30, 2016

(In thousands of *Reais*, unless otherwise stated)

In the auction for sale of the remaining radiofrequency bands of 1,800 MHz, 1,900 MHz and 2,500 MHz, held by the National Telecommunications Agency (ANATEL) on December 17, 2015, the Company was the out bidder of seven 2,500MHz frequency lots, having offered the amount of R\$185,450, as follows: lot E2 DDD11 Greater São Paulo - R\$110,250; lot E18 DDD21 Greater Rio - R\$55,000; lot E39 DDD48 Florianópolis and region - R\$500; lot E43 DDD51 Greater Porto Alegre - R\$16,690; lot E46 DDD54 Caxias do Sul and region - R\$2,085; lot E51 DDD63 Palmas and region - R\$400; and lot E58 DDD67 Dourados and region - R\$525. To the preparation of interim financial statements, the contract these radio had not yet been signed between the Company and ANATEL

The information on the operation areas (regions) and due dates of the radiofrequency authorizations for SMP services is the same of Note 1b) Operations as disclosed in the financial statements for the year ended December 31, 2015.

c) Corporate Restructuring

In the Special Shareholders' Meeting ("SSM") held on April 1, 2016, approved the Corporate Restructuring in accordance with the terms and conditions proposed of March 14, 2016, as described below.

GVT Holdings SA ("GVTPart.") Was the parent company of Global Village Telecom S.A. ("GVT"), companies which were controlled by the Company from May 28, 2015 to April 1, 2016 (Note 3). GVT was the direct controlling company of POP Internet Ltda. ("POP"), and indirect controlling company of Innoweb Ltda. ("Innoweb"), Brazil-based.

POP is a provider of free Internet access. Innoweb (subsidiary of POP) provides telephone services using VoIP technology, which allows calls using the Internet at lower costs than those using conventional telephone technology, using dedicated circuits.

The Corporate Restructuring involved the Company and its wholly-owned subsidiary, GVTPart. (holding company whose business purpose is to hold interest in other national or foreign companies, as

shareholder), preceded by restructuring involving its subsidiaries; namely GVT (whose business purpose is to render land-line telecommunication services, including pay-TV services in all regions of Brazil) and POP.

The corporate structure, considering only the companies involved in the Corporate Restructuring March 31, 2016 was as follows:

The Corporate Restructuring aims at standardizing the services provided by the companies involved in this process by (i) concentrating the rendering of telecommunication services on one single company, that is, the Company; and (ii) migration of activities that were provided by GVT, specifically those that were not related to telecommunications services for POP.

As such, the simplification of the corporate structure and the concentration of telecommunication services on the Company will lead to a converging environment, facilitating consolidation and confluence of the offering of telecommunication services and service packages; optimizing administrative and operating costs; and standardizing the operations of the companies involved in the Corporate Restructuring.

Page. 11

Telefônica Brasil S. A.

NOTES TO THE QUARTERLY FINANCIAL STATEMENTS

Six-month period ended June 30, 2016

(In thousands of *Reais*, unless otherwise stated)

The Corporate Restructuring was approved by ANATEL through Ruling No. 50169, of January 22, 2016, which was published in the Federal Official Gazette ("DOU") on January 28, 2016 with the conditions provided therein.

The Corporate Restructuring occurred on the same date and as follows: (i) GVT was spun off and involving assets, rights and obligations related to the telecommunications activities, its net assets relating to property, rights and obligations connected to telecommunications activities was absorbed by GVTPart., while other net assets relating to property, rights and obligations connected to activities other than telecommunications was absorbed by POP; and (iii) the net assets of GVTPart. (after the merger of GVT's net assets, item (i)) was merged into the Company.

After the intended Corporate Restructuring, the corporate structure considering only the companies involved in the Corporate Restructuring it is started to be as follows:

Given that the merger of GVTPart. into the Company does not require capital increase or change in shareholders' interest in the Company, since GVTPart. was a wholly-owned subsidiary of the Company, the replacement of shares held by the shareholders in GVTPart. with shares in the Company is not applicable. Consequently, there are no minority interests to be considered and, therefore, according to the CVM's position in similar prior cases, and on the terms of CVM Resolution No. 559/08, the provisions of article 264 of Law No. 6404/76 and its further amendments do not apply either.

Additionally, in relation to the transaction that precedes the merger of GVTPart into the Company, the replacement of shares is not applicable, since GVT is a subsidiary of GVTPart. and of the Company itself, thus there are no minority shareholders.

On the terms of article 137 of Law No. 6404/76 and its further amendments, the Corporate Restructuring does not entitle Company's shareholders the right of withdrawal. Furthermore, considering that there are no minority shareholders of GVTPart., since it is a wholly-owned subsidiary of the Company, there is no question of right to withdrawal and exercise of the right to withdraw of non-controlling shareholders of GVTPart., as provided for in article 136, item iv, and article 137 of Law No. 6404/76 and its further amendments.

2) BASIS OF PREPARATION AND PRESENTATION OF THE QUARTERLY FINANCIAL STATEMENTS

2.1) Statement of Compliance

The individual (Company) and consolidated quarterly financial statements were prepared and are presented in accordance with the accounting practices adopted in Brazil, which comprise CVM deliberations and CPC (Accounting Pronouncements Committee) pronouncements, guidelines and interpretations issued by the International Financial Accounting Reporting Standards (IFRS), issued by the International Accounting Standards Board (IASB). All significant information in the financial statements, and solely such information, are disclosed and correspond to that used by management in its administration.

The quarterly financial statements were prepared pursuant to the accounting principles, practices and criteria consistent with those adopted in preparing the financial statements for the year ended December 31, 2015 (Note 3 – "Summary of Significant Accounting Practices"), and must be analyzed jointly with the referred financial statements.

The consolidated IFRS (Consolidated) have been prepared and are presented in accordance with CPC 21 (R1) Interim Statements and IAS 34 - Interim Financial Reporting issued by the IASB and standards established as Resolution nº 739 of the CVM.

Page. 12

Telefônica Brasil S. A.

NOTES TO THE QUARTERLY FINANCIAL STATEMENTS

Six-month period ended June 30, 2016

(In thousands of *Reais*, unless otherwise stated)

The accounting standarts adopted in Brazil require the presentation of the Statement of Value Added ("DVA"), individual and consolidated, while IFRS does not require submission. As a result, under IFRS standards, the DVA is being presented as supplementary information, without prejudice to all of these quarterly financial statements.

2.2) Bases of Preparation and Presentation

The quarterly financial statements are presented in thousands of reais (except when otherwise indicated), which is the Company's functional currency have been prepared assuming the normal continuity of the Company and comparing for the six-month periods ended June 30, 2016 and 2015, except for the balance sheet comparing the positions on June 30, 2016 to December 31, 2015.

The Board of Directors authorized the issuance of these quarterly financial statements at the meeting held on July 25, 2016.

For comparability of the consolidated interim financial statements (income statement, statements of comprehensive income, statements of value added and statements of cash flows) for the six months ended June 30, 2016 and 2015, must consider the effects of consolidating GVTPart. from 1 May 2015.

In compliance with CVM Instruction No. 565, of June 15, 2015, the Company reports, in Note 35, a *pro-forma* consolidated income statements (not audited or reviewed) for the six-month period ended June 30, 2015, and for the year ended December 31, 2015.

Some figures on the notes to the quarterly financial statements were reclassified to allow comparability between the information for the six-month periods ended June 30, 2016 and 2015, where applicable.

The quarterly financial statements were prepared pursuant to the accounting principles, practices and criteria consistent with those adopted in preparing the financial statements for the year ended December 31, 2015, as well as the new pronouncements, interpretations and amendments that had been published, as described below:

IFRS 5 Non-current Assets Held for Sale and Discontinued Operations, revision: The amendments to this standard provide a guidance regarding the accounting treatment to be adopted upon the reclassification of an asset (or group of assets) from the "held for sale" category to the "distribution to shareholders" category (or conversely). This standard is applicable as from the year beginning on January 1, 2016. The Company does not have plans for asset sales or distribution to shareholders and, does not expect any significant impacts on its financial position.

<u>IFRS 7 Financial Instruments: Disclosures, revision:</u> The amendments to this standard provide a guidance regarding the disclosure of the accounting policies that form the measurement base (or bases) used in the preparation of the financial statements, and other accounting policies used that are relevant to allow understanding the financial statements. This standard is applicable as from the year beginning on January 1, 2016. The Company already discloses significant accounting practices in its financial statements.

IFRS 11 Accounting for Acquisitions of Interests in Joint Operations, revision: The amendments to this standard require that joint investors, which record the acquisition of equity interest in joint operations that is a business apply the relevant IFRS 3 principles applicable to business combination. The amendments further clarify that the interest previously held in joint operations is not remeasured upon acquisition of additional interest in the same joint operation, while the joint control is held. Additionally, a scope exclusion was added to IFRS 11 in order to specify that the amendments are not applicable when the parties sharing joint control, including the reporting entity, are under the common control of the main controlling party. The amendments are applicable to both, the acquisition of final interest in a joint operation and the acquisition of any additional interest in the same joint operation, and are effective prospectively as from the year beginning on January 1, 2016. The Company did not acquire interest in joint operations fitting into this standard.

Page. 13

Telefônica Brasil S. A.

NOTES TO THE QUARTERLY FINANCIAL STATEMENTS

Six-month period ended June 30, 2016

(In thousands of *Reais*, unless otherwise stated)

IFRS 14 Regulatory Deferral Accounts, issue: This standard is optional and allows companies whose activities are subject to regulated fees to continue applying most part of its accounting policies on regulatory deferral accounts balances upon the first-time adoption of IFRS. The companies that adopt IFRS 14 must present regulatory deferral accounts separately in the balance sheet and in the other comprehensive income. This standard requires disclosures on the nature and risks associated with company's regulated fees, and the effects of such regulation on the financial statements. This standard is applicable as from the year beginning on January 1, 2016. The Company does not expect any significant impact on its financial position, since it has already been preparing its financial statements based on the effective IFRS.

<u>IAS 1 Disclosure Initiative, revision:</u> This standard addresses changes in the overall financial statements of a company. This standard is applicable as from year beginning on or after January 1, 2016. The model for disclosure of the Company's financial information is compliant with this standard, and the Company does not expect impacts on its financial disclosures.

<u>IAS 16 and IAS 38 Clarification of Acceptable Methods of Depreciation and Amortization.</u> revision: The amendments clarify the depreciation and amortization methods subject to the alignment to the concept of future economic benefits expected from the use of assets over its economic useful life. This standard is applicable as from the year beginning on January 1, 2016. The Company does not expect any significant impact on its financial position.

IAS 19 Employee Benefits, revision: The amendments to this standard require that the Company disclosure information about the rates used to discount obligations with post-employment benefits, determining by reference market earnings at the end of the reference period of the obligations of high-quality institutions. For currencies for which there is no active market in such obligations of high-quality institutions, there shall be use of market earnings (at the end of the period of disclosure) of government securities denominated in that currency. The currency and term of the obligations of the companies or of government obligations must be consistent with the currency and term expected of obligations with post-employment benefits. In Brazil, there is no confirmed high-quality securities market, and that is the reason why the Company and its actuaries have been using Brazilian Government securities for many years, mainly NTN-Bs (National Treasury Notes – B series), with terms equivalent to the average duration of each plan for purposes of present value discount of the actuarial liabilities. The currency used for the payment of the benefits and for NTN-Bs valuation is the Real.

A free translation from Portuguese into English of Independent Auditor's Report on interim financial information prepared to the control of t

Amendments to IAS 27 Equity Method in Separate Financial Statements, revision: The amendments to this standard allow the Company to use the equity pick-up method for investments in subsidiaries, joint ventures and affiliates in its individual financial statements. This standard is applicable as from the year beginning on January 1, 2016. This amendment did not generate any impact on the individual financial statements of the Company, since the equivalent Brazillian accounting standards (CPC-35-R2) already provided the use of this method.

IAS 34 Interim Financial Reporting, revision: The amendments to this standard require that the Company disclose in its interim financial statements must include the following information: (i) declaration of policies and calculation methods compared to the most recent annual financial statements; (ii) comments about seasonality; (iii) nature and quantity of unusual items that affect assets, liabilities, equity, revenues or cash flows due to their nature, dimension or occurrence; (iv) nature and number of changes in estimates of amounts disclosed in the comparative periods; (v) issues, repurchases and refunds of securities; (vi) dividends paid (aggregated or per share), separated by common and other shares; (vii) complete information by segment; (viii) events subsequent to the current period, which have not been reflected in the interim reports; and (ix) effects from changes in the Company's corporate structure during the interim financial statements reporting period, among others. This standard is applicable as from the year beginning on January 1, 2016. The Company does not expect impact on its interim financial statements, since it already includes this information in the preparation of its quarterly financial statements.

On the date of preparation of these quarterly financial statements, the following IFRS amendments had been published, however, their application was not compulsory:

Page. 14

Telefônica Brasil S. A.

NOTES TO THE QUARTERLY FINANCIAL STATEMENTS

Six-month period ended June 30, 2016

(In thousands of *Reais*, unless otherwise stated)

Standards and Amendments to the Standards	Effective as of:
IFRS 9 Financial Instruments, issue of final version.	January 1, 2018
IFRS 10, 12 and IAS 28 Investment Entities: Applying the Consolidation Exception, review.	TBD
IFRS 15 Revenue from Contracts with Customers, issue.	January 1, 2018
IFRS 16 Leases, issue.	January 1, 2019
IAS 7 Cash Flow, review.	January 1, 2017
IAS 12 Income Taxes, review.	January 1, 2017

The Company does not early adopt any pronouncement, interpretation or amendment that has been issued, whose application is not compulsory. Based on the analyses performed by the Company, the adoption of most of these standards, will not significantly impact the consolidated financial statements in the period of its first-time adoption. However, IFRS 15 may impact the period and amount of revenue recognition in relation to certain revenue transactions. The Telefónica Group is currently evaluating the impact of the application of this standard. In addition, the amendments introduced by IFRS 9 will affect financial instruments and operations with financial instruments performed on or after January 1, 2018. Additionally, IFRS 16 requires that the Company inform all assets and liabilities subject to leases (except short-term leases and leases of nominal amount). Therefore, the amendments introduced by IFRS 16 may have a significant impact on the Company's financial statements.

2.3) Bases for consolidation

The Company had the following interests in the following companies and their bases dates:

% interest

Investees Telefônica Data S.A. ("TData")	Type of investment Wholly-owned subsidiary		At 12.31.15 100.00%	At 06.30.15 100.00%
GVT Participações S.A. ("GVTPart.") (note 3)	Wholly-owned subsidiary	-	100.00%	100.00%
POP Internet Ltda ("POP") (note 1c)	Wholly-owned subsidiary	100.00%	-	-
Aliança Atlântica Holging B.V. ("Aliança")	Jointly-controlled subsidiary	50.00%	50.00%	50.00%
Companhia AIX de Participações ("AIX")	Jointly-controlled subsidiary	50.00%	50.00%	50.00%
Companhia ACT de Participações ("ACT")	Jointly-controlled subsidiary	50.00%	50.00%	50.00%

Interests held in subsidiaries or jointly-controlled entities are measured under the equity method in the individual quarterly financial statements. In the consolidated quarterly financial statements, investments and all assets and liabilities balances, revenues and expenses arising from transactions and interest held in subsidiaries are fully eliminated. Investments in jointly-controlled entities are measured under the equity method in the consolidated quarterly financial statements.

3) ACQUISITION OF GVT PARTICIPAÇÕES S.A. ("GVTPart.")

As disclosed in the financial statements for the year ended December 31, 2015 (Note 4 – "Acquisition of GVT Participações S.A."), the Special Shareholders' Meeting held on May 28, 2015 approved the acquisition of the total shares issued by GVTPart. and of 675,571 shares of GVT, as well as the merger of GVTPart. shares into the Company. As a result of these acts, the Company became the sole shareholder of GVTPart. and an indirect controlling shareholder of GVT, POP and Innoweb.

On May 28, 2015, the AGE approved the ratification of the Stock Purchase Agreement and Other Covenants executed by the Company and Vivendi and its subsidiaries (Société d'Investissements et de Gestion 108 SAS - "FrHolding108" and Société d'Investissements et de Gestion 72 S.A.), whereby all the shares issued by GVTPart. were acquired by the Company.

Page. 15

Telefônica Brasil S. A.

NOTES TO THE QUARTERLY FINANCIAL STATEMENTS

Six-month period ended June 30, 2016

(In thousands of *Reais*, unless otherwise stated)

This transaction was subject to obtaining the applicable corporate and regulatory approvals, including from the Administrative Council for Economic Defense (CADE) and ANATEL, further to other conditions usually applicable to this type of transaction. The transaction was approved by ANATEL under Act No. 448 of January 22, 2015, and published in the Official Federal Gazette ("DOU") on January 26, 2015, and by CADE at the 61st ordinary session of its Trial Court, held on March 25, 2015, published in the Official Federal Gazette ("DOU") on March 31, 2015.

Under IFRS 3 (R)/CPC 15 (R1) – Business Combinations, business acquisitions are accounted for using the acquisition method. The consideration transferred in a business combination is measured at fair value, which is calculated as the sum of the fair value of assets transferred, of liabilities assumed at the acquisition date from the acquiree's shareholders and equity interests issued in exchange for control over the acquiree.

The acquisition price was as follows:

Gross consideration in cash (4.663 billion euros)	15,964,853
(-) Contractual Adjustments (Net Debt)	(7,060,899)
Total consideration in cash, net	8,903,954
(+) Contingent Consideration	344,217
(+) Consideration in Shares at Fair Value	8,477,314
(-) Cash Flow Hedge Gain on Transaction, net of taxes (1)	(377,373)
(-) Refund according to sections 2.2.4 and 2.2.5 of SPA	(84,598)
Total consideration, net of Cash Flow Hedge	17,263,514

(1) Derivative transactions refer to cash flow hedges to protect the amount due in Euro to Vivendi, for the acquisition of GVTPart, against exchange rate variation of the amount.

Below is a breakdown of the fair value of identifiable net assets acquired for R\$4,426,373, as well as goodwill recorded on the acquisition date.

1,557,651		5,299,662
	•	
390,255	benefits	170,989
947,378	Trade accounts payable	611,425
4,641	Taxes, charges and contributions	346,569
147,057	Loans and financing	3,968,615
	•	17,866
,-		184,198
12.026.239		,
,,		
17 871	Non-current liabilities	3,857,855
•		67,742
	• •	•
	•	1,342
		3,088,414
	` ,	679,294
	Other liabilities	21,063
2,803,253		
	Fair value of assumed liabilities	9,157,517
	Fair value of identifiable net	
	assets acquired	4,426,373
	Goodwill (5)	12,837,141
	. ,	
13,583,890	Total consideration, net of Cash Flow Hedge	17,263,514
	390,255 947,378 4,641 147,057 68,320 12,026,239 17,871 65,798 610,873 551,275 7,052 7,970,117 2,803,253	17,871 Non-current liabilities 65,798 Trade accounts payable 610,873 Taxes, charges and contributions 551,275 Loans and financing 7,052 General Provisions (3) 7,970,117 Other liabilities 2,803,253 Fair value of assumed liabilities Fair value of identifiable net assets acquired Goodwill (5)

- (1) This includes the allocation of appreciation of property and equipment items (R\$409,601).
- (2) This includes the allocation of fair value assigned to the brand (in the amount of R\$59,000, determined through the relief-from-royalty method, amortized over 1.5 year), the customer portfolio (in the amount of R\$2,523,000, determined through the multi-period excess earnings method, amortized over the average term of 7.77 years), and the surplus value of other intangible assets (R\$20,394).
- (3) This includes the allocation of fair value assigned to contingent liabilities (R\$512,648).

Page. 16

NOTES TO THE QUARTERLY FINANCIAL STATEMENTS

Six-month period ended June 30, 2016

(In thousands of *Reais*, unless otherwise stated)

- (4) This includes the allocation of deferred taxes on contingent liabilities (R\$174,300).
- (5) This refers to goodwill recorded on the acquisition of GVTPart. based on expected synergies resulting from the business combination. This amount may be used for tax purposes.

As part of the Stock Purchase Agreement and Other Covenants executed by the Company and Vivendi for the acquisition of GVT Part-issued shares, a contingent consideration was defined for the court deposits made by GVT for the monthly installments of deferred income and social contribution taxes on the amortization of goodwill arising from the corporate restructuring process completed by GVT in 2013. In September 2014, GVT filed for a cancellation of the judicial review and the return of the amounts deposited with the courts.

If GVT succeeds in receiving (being reimbursed, refunded of or netting) these funds, they will be returned to Vivendi, as long as they are obtained in a final unappeasable decision. The period for returning such amount is of up to 15 years. The fair value of the contingent consideration on the acquisition date was R\$344,217, recorded in the Company's non-current liabilities as "Loans, financing, financial lease and contingent consideration" (Note 20), which is subject to monthly monetary adjustments based on the Selic rate.

The balance of cash and cash equivalents on the acquisition date was R\$390,255 (R\$376,479, net of transaction costs).

On the date of preparation of these quarterly financial statements, the Company concluded had already completed revisions the review of the adjustments to the determination of the fair value of GVTPart. for identifiable assets acquired and liabilities assumed.

4) CASH AND CASH EQUIVALENTS

	Company		Conso	lidated
	06/30/16	12/31/15	06/30/16	12/31/15
Cash and Banks	182,545	201,294	190,635	233,742
Short-term investments	4,880,578	4,005,301	5,485,077	5,103,103
Total	5,063,123	4,206,595	5,675,712	5,336,845

Short-term investments basically correspond to Bank Deposit Certificates (CDBs), pegged to short-term Interbank Deposit Certificate (CDI) rate variation, and are kept at first-tier financial institutions. Revenues generated by these investments are recorded as financial income.

5) TRADE ACCOUNTS RECEIVABLE, NET

	Company		Cons	solidated
	06/30/16	12/31/15	06/30/16	12/31/15
Billed amounts	6,641,628	5,605,057	7,281,692	6,959,513
Unbilled amounts	2,000,225	1,490,470	2,268,595	2,111,746
Interconnection amounts	1,490,193	1,531,352	1,505,915	1,555,480
Amounts from related parties (Note 29)	161,389	241,233	169,260	206,957
Gross accounts receivable	10,293,435	8,868,112	11,225,462	10,833,696
Estimated impairment losses	(1,927,536)	(1,650,112)	(2,371,606)	(2,217,926)
Total	8,365,899	7,218,000	8,853,856	8,615,770
Current	8,201,726	7,000,379	8,586,366	8,285,319
Non-current	164,173	217,621	267,490	330,451

Consolidated balances of non-current trade accounts receivable include:

• R\$164,173 as of June 30, 2016 (R\$217,621 as of December 31, 2015), referring to the business model of resale of goods to legal entities, receivable within 24 months. As of June 30, 2016, the impact of the present-value adjustment was R\$44,321 (R\$59,378 as of December 31, 2015).

NOTES TO THE QUARTERLY FINANCIAL STATEMENTS

Six-month period ended June 30, 2016

(In thousands of *Reais*, unless otherwise stated)

• R\$103,317, as of June 30, 2016, (R\$112,830 as of December 31, 2015), referring to "Soluciona TI", traded by TData, which consists of lease of IT equipment to small and medium companies and receipt of fixed installments over the contractual term. Considering the contractual terms, this product was classified as financial lease. As of June 30, 2016, the impact of the present-value adjustment was R\$882 (R\$3,671 as of December 31, 2015).

The balances of current and non-current trade accounts receivable, relating to finance lease of "Soluciona TI" product, comprise the following effects:

	Consolidated			
	06/30/16	12/31/15		
Present value of accounts receivable	573,607	574,534		
Deffered financial income	882	3,671		
Nominal amount receivable	574,489	578,205		
Estimated impairment losses	(321,064)	(306,443)		
Net amount receivable	253,425	271,762		
Current	150,108	158,932		
Non-current	103,317	112,830		

As of June 30, 2016, the aging list of gross trade accounts receivable referring to "Soluciona TI" product is as follows:

	Consoli	dated
		Present
	Nominal	value of
	amount	accounts
	receivable	receivable
Falling due within one year	315,142	315,142
Falling due within one year until five years	259,347	258,465

Total 574,489 573,607

There are no unsecured residual values resulting in benefits to the lessor nor contingent payments recognized as revenue for the year.

The aging list of trade accounts receivable, net of estimated impairment losses, is as follows:

	Comp	Consolidated		
	06/30/16	12/31/15	06/30/16	12/31/15
Falling due	5,982,392	5,186,776	6,376,366	6,158,130
Overdue – 1 to 30 days	1,099,170	949,131	1,118,682	1,082,139
Overdue – 31 to 60 days	389,660	323,882	392,245	375,908
Overdue – 61 to 90 days	258,165	214,337	259,790	324,985
Overdue – 91 to 120 days	162,368	93,826	174,940	103,876
Overdue – over 120 days	474,144	450,048	531,833	570,732
Total	8,365,899	7,218,000	8,853,856	8,615,770

As of June 30, 2016, and December 31, 2015, no customer represented more than 10% of trade accounts receivable, net.

Changes in the estimated impairment losses of accounts receivable are as follows:

NOTES TO THE QUARTERLY FINANCIAL STATEMENTS

Six-month period ended June 30, 2016

(In thousands of Reais, unless otherwise stated)

	Company	Consolidated
Balance at 12/31/14	(1,313,956)	(1,619,316)
Net supplement to estimated losses (Note 24)	(543,545)	(609,212)
Write-off due to use	297,697	325,691
Business combination (Note 3)	-	(323,936)
Balance at 06/30/15	(1,559,804)	(2,226,773)
Net supplement to estimated losses	(473,271)	(621,463)
Write-off due to use	382,963	630,310
Balance at 12/31/15	(1,650,112)	(2,217,926)
Net supplement to estimated losses (Note 24)	(577,628)	(661,433)
Write-off due to use	460,924	507,753
Merger (note 1c)	(160,720)	-
Balance at 06/30/16	(1,927,536)	(2,371,606)

6) INVENTORIES, NET

	Company		Consolid	dated
	06/30/16	12/31/15	06/30/16	12/31/15
Materials for resale (1)	406,645	550,283	446,940	594,888
Materials for consumption	63,913	48,562	68,684	53,275
Other inventories	7,757	7,809	7,757	7,809
Gross total	478,315	606,654	523,381	655,972
Estimated losses from impairment or				
obsolescence	(40,187)	(48,390)	(44,869)	(52,341)
Total	438,128	558,264	478,512	603,631

(1) This includes, among other, mobile phones, simcards (chip) and IT equipment in stock.

Changes in estimated impairment losses and inventory obsolescence are as follows:

	Company	Consolidated
Balance at 12/31/14	(45,901)	(48,486)
Net supplement to estimated losses	(8,346)	(7,374)
Balance at 06/30/15	(54,247)	(55,860)
Supplement to estimated losses	5,857	3,519
Balance at 12/31/15	(48,390)	(52,341)
Net supplement to estimated losses	8,203	7,472
Balance at 06/30/16	(40,187)	(44,869)

Additions and reversals of estimated impairment losses and inventory obsolescence are included in cost of goods sold (Note 24).

7) DEFERRED TAXES AND TAXES RECOVERABLE

7.1) Taxes recoverable

	Company		Consoli	dated
	06/30/16	12/31/15	06/30/16	12/31/15
State VAT (ICMS) (1)	2,091,275	1,866,777	2,097,979	2,063,159
Income and social contribution taxes				
recoverable (2)	344,382	267,238	351,856	301,714
Withheld taxes and contributions (3)	75,289	132,442	95,066	293,065
PIS and COFINS	83,932	108,758	85,256	133,925
Fistel, INSS, ISS and other taxes	85,135	126,806	94,801	139,082
Total	2,680,013	2,502,021	2,724,958	2,930,945
Current	2,128,408	2,164,544	2,172,151	2,521,292
Non-current	551,605	337,477	552,807	409,653

NOTES TO THE QUARTERLY FINANCIAL STATEMENTS

Six-month period ended June 30, 2016

(In thousands of *Reais*, unless otherwise stated)

- (1) This includes credits arising from the acquisition of property and equipment (subject to offsetting in 48 months); requests for refund of ICMS, which was paid under invoices later cancelled; for the rendering of services; tax substitution; and tax rate difference; among other.
- (2) This refers to prepayments of income and social contribution taxes, which will be offset against federal taxes to be determined in the future.
- (3) This refers to credits on withholding income tax (IRRF) on financial investments, interest on equity and other, which are used as deduction in operations for the period and social contribution tax withheld at source on services provided to public agencies.

7.2) Deferred taxes

Deferred income and social contribution tax assets are computed considering the expected generation of taxable income, which was based on a technical feasibility study approved by the Board of Directors.

Significant components of deferred income and social contribution taxes are as follows:

Balances Statement Comprehensive Balances Statement Comprehensive

Company

at 12/31/14 of Income income Other at 06/30/15 of Income income Other at

Deferred tax assets

Income tax on tax 70,164 (70,164

70,164 (70,164) - - - - - - -

losses and social contribution on

negative base (1)

inventories

Income and social contribution taxes on

temporary differences (3)								
Provisions for judicial, labor, tax civil and regulatory contingencies	1,454,349	117,308	_	-	1,571,657	109,359	_	-
Trade accounts payable and other provisions	436,799	94,406	-	_	531,205	3,796	-	-
Customer portfolio and trademarks	311,141	-	-	-	311,141	-	-	_
Estimated losses on impairment of accounts receivable	303,932	59,600	_	_	363,532	5,642	_	_
Estimated losses from modems and other P&E items	167,693	619		_	168,312		_	
Pension plans and other post-employment	107,000	010			100,012	(2,400)		
benefits	156,226	7,616	-	-	163,842	(118,976)	-	-
Profit sharing	145,059	(67,272)	-	-	77,787	11,157	-	-
Provision for loyalty program	31,508	151	-	-	31,659	945	-	-
Accelerated accounting depreciation	15,375	(540)	-	-	14,835	(3,970)	-	-
Estimates impairment losses (write-offs and reversals) on	10.014	(004)			0.100	174		

A free translation from Portuguese into English of Independent Auditor's Report on interim financial information pre

9,190

174

(824)

10,014

Income and social contribution taxes on other temporary differences	155,824	40,118	- 6,714	202,656	(28,391)	117,804	(5,190)
Total deferred tax assets	3,258,084	181,018	- 6,714	3,445,816	(22,759)	117,804	(5,190)
Deferred tax liabilities Merged tax credit (2)	(337,535)	-		(337,535)	-	-	-
Income and social contribution taxes on temporary differences (3)							
Licenses	(987,896)	(108,165)		(1,096,061)	(108,165)	-	- (1
Effects of goodwill generated in the acquisition of Vivo Part.	(715,538)	(60,909)		(776,447)	(33,153)	_	_
Goodwill from	-	-		-	(55,155)		
Vivo Part.	(689,077)	(101,963)		(791,040)	(101,963)	-	-
Goodwill from GVTPart.	<u>-</u>	<u>-</u>	- - -	<u>-</u>	-	-	-
Technological Innovation Law	(256,454)	27,309		(229,145)	35,999	-	-
Income and social contribution taxes on other	-	-		-			
temporary differences	(230,880)	(7,356)	114,906 -	(123,330)	123,057	(253,839)	-
Total deferred tax liabilities	(3,217,380)	(251,084)	114,906 -	(3,353,558)	(84,225)	(253,839)	- (3
Total non-current assets							
(liabilities), net	40,704	(70,066)	114,906 6,714	92,258	(106,984)	(136,035)	(5,190)

Deferred tax assets

(liabilities), net

Non-current 40,704 92,258

deferred tax assets, net

Non-current - -

deferred tax liabilities, net

NOTES TO THE QUARTERLY FINANCIAL STATEMENTS

Six-month period ended June 30, 2016

(In thousands of *Reais*, unless otherwise stated)

			Business				Coi	nsolidated
	Balances at 12/31/14			Comprehensive income	Other	Balances at 06/30/15		Comprehens inco
Deferred tax assets Income tax on tax losses and social contribution on negative base (1)	93,546	(217,720)	152,314	-	-	28,140	150,693	(152,3
Income and social contribution taxes on temporary differences (3)								
Provisions for judicial, labor, tax civil and regulatory contingencies	1,459,838	116,813	33,643	-	-	1,610,294	127,846	174,6
Trade accounts payable and other provisions	501,957	108,543	44,699	-	-	655,199	26,183	5,7
Estimated losses on impairment of accounts receivable	315,072	62,360	110,138	-	-	487,570	(41,246)	
Customer portfolio and trademarks	311,141	20,807	-	-	-	331,948	66,244	
	169,706	(28,733)	31,158	-	-	172,131	29,311	89,

		-					
Estimated losses from modems and other P&E items							
Pension plans and other post-employment benefits	156,225	7,616	-		163,841	(118,854)	
Profit sharing	145,829	(71,066)	22,870		97,633	8,565	
Provision for loyalty program	31,508	151	-		31,659	945	
Accelerated accounting depreciation	15,375	(540)	-		14,835	(3,970)	
Estimates impairment losses (write-offs and reversals) on inventories	10,893	(824)	-		10,069	638	
Income and social contribution taxes on other temporary differences Total deferred	155,514	240,314	119,650	- 6,714		(457,454)	
tax assets	3,366,604	237,721	514,472	- 6,714	4,125,511	(211,099)	12
Deferred tax liabilities Merged tax credit (2)	(337,535)	-	-		(337,535)	-	
Income and social contribution taxes on temporary differences (3)							
Licenses	(987,896)	(108,165)	-		(1,096,061)	(108,165)	
Effects of goodwill generated in the acquisition of	(745 500)	(00.000)			(770 447)	(00.450)	
Vivo Part.	(715,538)	(60,909)	-		(776,447)	(33,153)	

Goodwill from Vivo Part.	(689,077)	(101,963)	-	-	- (791,040)	(101,963)	
Goodwill from GVTPart.	-	-	-	-		-	
Technological Innovation Law	(256,454)	27,309	-	-	- (229,145)	35,999	
Income and social contribution taxes on other temporary	n						
differences Total deferred	(235,287)	(12,364)	(257,052)	114,906	- (389,797)	403,045	234,2
tax liabilities	(3,221,787)	(256,092)	(257,052)	114,906	- (3,620,025)	195,763	234,2
Total non-current assets (liabilities), net	144,817	(18,371)	257,420	114,906	6,714 505,486	(15,336)	360,2
Deferred tax assets (liabilities), net Non-current deferred tax assets, net Non-current deferred tax liabilities, net	144,817 -				505,486 -		

- (1) This refers to the amounts recorded which, in accordance with Brazilian tax legislation, may be offset to the limit of 30% of the tax bases computed for the following years, with no expiry date.
- (2) This refers to tax benefits arising from corporate restructuring of goodwill for expected future profitability, which tax use follows the limit set forth in tax legislation.
- (3) Amounts will be realized upon payment of provisions, effective impairment losses of trade accounts receivable, or realization of inventories, as well as upon reversal of other provisions.

- (4) These refer to deferred taxes (IR and CS) arising from business combinations, R\$610,873 being of GVTPart. (Note 3) and R\$6,789 of TGLog.
- (5) These refer to deferred taxes arising from other temporary differences, such as deferred income, derivative transactions, renewal of licenses burden, subsidy on the sale of mobile phones, among others.

As of June 30, 2016, the amount of R\$3,170 (R\$481,203 as of December 31, 2015) in deferred tax credits (income tax on tax losses and social contribution on negative base) was not recognized for direct and indirect on the books of subsidiaries, as it is not probable that future taxable income will be available for these entities to benefit from such tax credits.

The table below presents deferred income and social contribution taxes for items charged or credited directly in equity on June 30, 2016 and 2015.

	Compa	any	Consolidated	
	06/30/16	12/31/15	06/30/16	12/31/15
Unrealized losses from available for sale				
investments	58	266	58	266
Gains (losses) on derivative transactions	5,874	114,640	5,874	114,640
Total	5,932	114,906	5,932	114,906

8) JUDICIAL DEPOSITS AND GARNISHMENTS

In some situations, in connection with a legal requirement or presentation of guarantees, judicial deposits are made to secure the continuance of the claims under discussion. These judicial deposits may be required for claims whose likelihood of loss was analyzed by the Company and its subsidiaries, grounded on the opinion of their legal advisors, as probable, possible or remote loss.

NOTES TO THE QUARTERLY FINANCIAL STATEMENTS

Six-month period ended June 30, 2016

(In thousands of *Reais*, unless otherwise stated)

	Comp	any	Consolidated		
	06/30/16	12/31/15	06/30/16	12/31/15	
Judicial deposits					
Tax	3,529,321	2,900,671	3,586,169	3,374,764	
Labor	1,093,837	1,062,118	1,104,805	1,128,935	
Civil and regulatory	1,200,386	1,030,130	1,201,411	1,114,770	
Total	5,823,544	4,992,919	5,892,385	5,618,469	
Garnishments	154,536	122,913	157,294	134,994	
Total	5,978,080	5,115,832	6,049,679	5,753,463	
Current	263,895	235,343	263,928	235,343	
Non-current	5,714,185	4,880,489	5,785,751	5,518,120	

On June 30, 2016, the Company and its subsidiaries had a number of tax-related judicial deposits in the consolidated amount of R\$3,586,169 (R\$3,374,764 on December 31, 2015). In Note 18, we provide further details on issues arising from the main judicial deposits.

Below is a brief description of the main tax-related judicial deposits:

• Contribution tax on gross revenue for Social Integration Program (PIS) and for Social Security Financing (COFINS)

The Company and TData are involved in disputes related to: (i) claim filed for credits arising from overpayment of tax, not recognized by tax authorities; (ii) tax debt arising from underpayment due to differences in ancillary statements (Federal Tax Debt and Credit Return – DCTF); and (iii) disputes referring to changes in rates and increase in tax bases introduced by Law No. 9718/98.

At June 30, 2016, the consolidated balance of judicial deposits amounted to R\$35,853 (R\$35,272 at December 31, 2015).

Social Contribution Tax for Intervention in the Economic Order (CIDE)

The Company is involved in legal disputes for the exemption of CIDE levied on offshore remittances of funds arising from agreements for the transfer of technology, brand and software licensing etc.

At June 30, 2016, the consolidated balance of judicial deposits amounted to R\$170,602 (R\$164,482 on December 31, 2015).

• Telecommunications Inspection Fund (FISTEL)

ANATEL collects the Installation Inspection Fee (TFI) on the extension of licenses granted and on radio base stations, mobile stations and radio links. Such collection results from the understanding of ANATEL that said extension would be a triggering event of TFI, and that mobile stations, even if owned by third parties, are also subject to TFI. The Company and TData are challenging the aforesaid fee in court.

At June 30, 2016, the consolidated balance of judicial deposits amounted to R\$1,050,646 (R\$1,008,771 at December 31, 2015).

• Withholding Income Tax (IRRF)

The Company is involved in disputes related to: (i) exemption of IRRF payment on offshore remittances for out-coming traffic; (ii) exemption of IRRF payment on interest on equity; and (iii) IRRF levied on earnings from rent and royalties, wage labor and fixed-income investments.

At June 30, 2016, the consolidated balance of judicial deposits amounted to R\$71,291 (R\$67,996 at December 31, 2015).

Page. 22

NOTES TO THE QUARTERLY FINANCIAL STATEMENTS

Six-month period ended June 30, 2016

(In thousands of *Reais*, unless otherwise stated)

• Corporate Income Tax (IRPJ) and Social Contribution Tax on Net Income (CSLL)

The Company is involved in disputes related to: (i) debts stemming from offsetting of IRPJ overpayments not recognized by the Brazilian IRS; (ii) requirement of IRPJ estimates and lack of payment of debts in the Integrated System of Economic and Tax Information (SIEF); (iii) underpaid IRPJ amounts; and (iv) right to write off the monthly amortize goodwill arising from the acquisition of GVTPart. by Vivendi on deducted IRPJ and CSLL amounts (Note 3).

At June 30, 2016, the consolidated balance of judicial deposits amounted to R\$417,551 (R\$410,412 at December 31, 2015).

Contribution to Empresa Brasil de Comunicação (EBC)

On behalf of its members, Sinditelebrasil (Union of Telephony, and Mobile and Personal Services) is challenging in court payment of the Contribution to Foster Public Radio Broadcasting to EBC, introduced by Law No. 11652/2008. The Company and its subsidiaries, as union members, made court deposits referring to that contribution.

At June 30, 2016, the consolidated balance of judicial deposits amounted to R\$991,216 (R\$858,630 at December 31, 2015).

Social Security, Work Accident Insurance (SAT) and Funds to Third Parties (INSS)

The Company is involved in disputes related to: (i) SAT and funds to third parties (National Institute of Colonization and Agrarian Reform - INCRA and Brazilian Micro and Small Business Support Service -

SEBRAE); (ii) joint responsibility for contract labor; (iii) difference in SAT rate (from 1% to 3%); (iv) premiums; and (v) social security contribution collection (employers' contributions), SAT and funds to third parties on the following events: maternity leave, legally ensured 1/3 vacation pay bonus, and first 15 days' leave due to illness or accident.

At June 30, 2016, the consolidated balance of judicial deposits amounted to R\$123,387 (R\$118,425 at December 31, 2015).

Tax on Net Income (ILL)

The Company is discussing this matter in court in order to represent its right to offset amounts unduly paid for ILL purposes against future IRPJ payments.

On December 19, 2013, the Company settled the debt under discussion by including it in the Federal Tax Recovery Program (REFIS), using the judicial deposit connected thereto. The Company is now awaiting conversion into income by the Federal Government.

On June 30, 2016, the amount of R\$ 45,843 linked judicial deposit was converted into income by the Union and the amount of R\$ 14,244 was raised by the Company

At December 31, 2015, the consolidated balance of judicial deposits amounted to R\$58,446.

<u>Universal Telecommunication Services Fund (FUST)</u>

The Company and TData filed an injunction in order to represent its right not to include expenses with interconnection and industrial use of dedicated line in FUST tax base, according to Abridgment No. 7, of December 15, 2005, as it does not comply with the provisions contained in the sole paragraph of article 6 of Law No. 9998/00.

At June 30, 2016, the consolidated balance of judicial deposits amounted to R\$440,041 (R\$425,737 at December 31, 2015).

Telefônica Brasil S. A.

NOTES TO THE QUARTERLY FINANCIAL STATEMENTS

Six-month period ended June 30, 2016

(In thousands of Reais, unless otherwise stated)

• State Value-Added Tax (ICMS)

The Company is involved in disputes related to: (i) ICMS stated but not paid; (ii) ICMS not levied on communication in default; (iii) fine for late voluntary payment of ICMS; (iv) ICMS supposedly levied on access, adhesion, enabling, availability and use of services, as well as supplementary services and additional facilities; (v) right to credit from the acquisition of goods for fixed assets and electric energy; (vi) activation cards for pre-paid services; (vii) disallowance of ICMS credit referring to agreement 39; and (viii) assignment of payment of ICMS referring to the part of pay TV operations, as well as telephony operations in prepaid mode.

At June 30, 2016, the consolidated balance of judicial deposits amounted to R\$174,527 (R\$161,815 at December 31, 2015).

Other taxes, charges and contributions

The Company is involved in disputes related to: (i) Service Tax (ISS) on non-core services; (ii) Municipal Real Estate Tax (IPTU) not subject to exemption; (iii) municipal inspection, operation and publicity charges; (iv) land use fee; (v) social security contributions related to supposed failure to withhold 11% on several invoices, bills and receipts of service providers engaged for workforce assignment; and (vi) Public Price for Numbering Resource Management (PPNUM) by ANATEL.

At June 30, 2016, the consolidated balance of judicial deposits amounted to R\$111,055 (R\$64,778 at December 31, 2015).

9) PREPAID EXPENSES

Edgar Filing: TELEFONICA BRASIL S.A. - Form 6-K

	Compa	any	Consolic	dated
	06/30/16	12/31/15	06/30/16	12/31/15
Fistel Fee (1)	536,155	-	536,155	-
Advertising and publicity	128,741	228,672	128,741	228,672
Insurance	21,273	24,035	22,274	28,367
Rent	16,259	43,022	16,259	43,022
Financial charges	2,720	11,120	2,720	11,120
Software maintenance	77,231	7,196	85,505	26,478
Taxes and other	83,575	31,912	91,073	49,396
Total	865,954	345,957	882,727	387,055
Current	838,045	317,325	853,030	356,446
Non-current	27,909	28,632	29,697	30,609

⁽¹⁾ This refers to the Inspection and Operation charges based on the year 2015 and paid in March 2016, which will be amortized to income until the end of the period.

10) OTHER ASSETS

	Con	npany	Cons	olidated
	06/30/16	12/31/15	06/30/16	12/31/15
Advances to employees and suppliers	139,765	72,635	134,555	81,615
Related-party receivables (Note 29)	310,576	288,702	228,020	162,308
Receivables from suppliers	73,588	118,153	76,689	120,091
Subsidy on handset sales	7,392	42,896	7,392	42,896
Surplus from post-employment benefit plans	9,028	8,391	9,390	8,724
(Note 32)				
Vivendi repayment clauses 2.2.4 and 2.2.5 of SPA (Note 3)	10,103	84,598	10,103	84,598
Other amounts receivable	50,636	42,971	22,779	51,199
Total	601,088	658,346	488,928	551,431
Current	545,951	603,118	432,993	488,632
Non-current	55,137	55,228	55,935	62,799

11) INVESTMENTS

NOTES TO THE QUARTERLY FINANCIAL STATEMENTS

Six-month period ended June 30, 2016

(In thousands of Reais, unless otherwise stated)

a) Information on Investees

The following shows a summary of the relevant financial data of the investees in which the Company owns.

		At (06/30/16		At 12/31/15				
	Wholly-	owned	Join	Jointly-controlled			Wholly-owned		
	subsid	iaries		ubsidiarie	es	subsi	diaries		ubsid
			Cia					Cia	
	TData	POP			Aliança	TData	GVTPart.	ACT	Cia
Equity interest	100.00%	100.00%	50.00%	50.00%	50.00%	100.00%	100.00%	50.00%	50.0
Summary of balance sheets:									
Current assets	1,344,642	22,359	13	20,756	150,628	1,411,043	1,910,323	9	17,
Non-current assets	361,472	50,480	-	11,524	-	409,595	9,329,733	-	11,
Total assets	1,706,114	72,839	13	32,280	150,628	1,820,638	11,240,056	9	29,
Current liabilities	601,748	45,681	3	4,197	120	707,352	1,924,230	1	4,
Non-current liabilities	56,956	11	-	5,415	-	56,981	1,641,382	-	5,
Equity	1,047,410	27,147	10	22,668	150,508	1,056,305	7,674,444	8	20,
Total liabilities and equity	1,706,114	72,839	13	32,280	150,628	1,820,638	11,240,056	9	29,
Investment Book value	1,047,410	27,147	5	11,334	75,254	1,056,305	7,674,444	4	10,

			At 06				
	Wholly-owned subsidiaries				ntly-controlled subsidiaries	Wholly-owned subsidiary	
	•			Cia		·	
Summary of Income Statements:	TData	POP	GVTPart.	ACT	Cia AIX Alianca	TData GVTPart.	

Book value of net income (loss) for the year, recognized as equity pickup	380,500	4,556	132,241	1	746	(23)	425,364	(50,834)
Income and social contribution taxes Net income (loss) for the year	(198,080) 380,500	4,556	(, ,	(1) 2	(266) 1,492	(46)	(217,530) 425,364	24,477 (50,834)
Financial income (expenses), net	41,888	740	(41,146)	- (4)	857	32	-	(254,516)
Operating costs and expenses	(716,734)	(7,663)	(1,300,347)	(36)	(19,716)	(78)	(646,915)	(798,581)
Net operating income	1,253,426	14,642	1,531,692	39	20,617	-	1,229,866	977,786

b) Changes in investments

POP GVTPart. Aliança ACT Goodwill (3) Company										
POP GVTPart Alianga										
POP GVTPart Aliança ACT Godwill (3) Company										
POP GVTPart. Aliança ACT Goodwill (3) Company										
TData (1) (1) (1) (2) AIX (2) (2) Goodwill (3) Company			505	0.470					•	
Balances at 12/31/14 1,153,151 68,129 8,542 5 212,058 - 3, Additions - 2,629,649 12,033,863 2,684,600 Capital Increase - 2,766,694 12,033,863 2,684,600 Equity pick-up 425,364 - (50,834) 2 671 (1) - (47,750) Dividends and interest on equity (524,177) (580) 5,210 (7,750) Cher comprehensive income (580) 5,210 (7,750) Cher comprehensive income (876,925) 803,278 (10,953) Capital Increase 3,060,370 803,278 (10,953) Capital Increase 3,060,370 (164,314) Dividends and interest on equity (425,360) - 151,864 (11) 1,375 (164,314) Dividends and interest on equity (425,360) - (4,812) (489) (164,314) Chers (4,940) - (982) 16,469 (12,837,141) (2,393,942) Dividends and interest on equity (389,395) 7,674,444 89,799 10,099 4 13,049,199 2,461,583 15 Equity pick-up 380,500 4,556 132,241 (23) 746 1 - (67,641) Merger (nota 1c) - 22,591 (7,806,685) 489 (12,837,141) (2,393,942) Dividends and interest on equity (389,395) 489 (12,837,141) (2,393,942) Dividends and interest on equity (389,395) (14,522)					_					
Additions	D I 140/04/44	` ,	(1)	(1)	` ,	` ,				•
Capital Increase		1,153,151	-	-	68,129	8,542	5	-		3,12
Equity pick-up 425,364 - (50,834) 2 671 (1) - (47,750) Dividends and interest on equity (524,177)		-	-		-	-	-	12,033,863	2,684,600	
Dividends and interest on equity (524,177)	•	-	-		-	-	-	-	-	
On equity (524,177)			-	(50,834)	2	671	(1)	-	(47,750)	
Other comprehensive income										
income		(524,177)	-	-	-	-	-	-	-	
Balances at 06/30/15 1,054,338 - 5,344,929 73,341 9,213 4 12,245,921 2,636,850 2,73 Additions (reversal) - (876,925) 803,278 (10,953) 20,000 20,000	· ·			(===)						
Additions (reversal) (876,925) 803,278 (10,953) Capital Increase - 3,060,370 803,278 (10,953) Equity pick-up 432,160 - 151,864 (11) 1,375 (164,314) Dividends and interest on equity (425,360) (489) (164,314) Other comprehensive income 107 - (4,812) (1,000) Others (4,940) - (982) 16,469 (1,000) Balances at 12/31/15 1,056,305 - 7,674,444 89,799 10,099 4 13,049,199 2,461,583 1; Equity pick-up 380,500 4,556 132,241 (23) 746 1 - (67,641) Merger (nota 1c) - 22,591 (7,806,685) (12,837,141) (2,393,942) Dividends and interest on equity (389,395) 489 Other comprehensive income (14,522)		-	-	,	•		-	-	-	(783
Capital Increase - 3,060,370		1,054,338	-		73,341	9,213	4		• •	•
Equity pick-up 432,160 - 151,864 (11) 1,375 (164,314) Dividends and interest on equity (425,360) (489) (489)		-	-	, ,	-	-	-	803,278	(10,953)	
Dividends and interest on equity (425,360) (489) Other comprehensive income 107 - (4,812)	•	-	-		-	-	-	-	-	
on equity (425,360) (489) Other comprehensive income 107 - (4,812)		•	-	151,864	(11)	1,375	-	-	(164,314)	
Other comprehensive income 107 - (4,812)										
income 107 - (4,812) Others (4,940) - (982) 16,469 (1,0 Balances at 12/31/15 1,056,305 - 7,674,444 89,799 10,099 4 13,049,199 2,461,583 1,0 Equity pick-up 380,500 4,556 132,241 (23) 746 1 - (67,641) Merger (nota 1c) - 22,591 (7,806,685) (12,837,141) (2,393,942) Dividends and interest on equity (389,395) 489 Other comprehensive income (14,522) (12,522)		(425,360)	-	-	-	(489)	-	-	-	
Others (4,940) - (982) 16,469 (1,67,674) Balances at 12/31/15 1,056,305 - 7,674,444 89,799 10,099 4 13,049,199 2,461,583 1,583 Equity pick-up 380,500 4,556 132,241 (23) 746 1 - (67,641) Merger (nota 1c) - 22,591 (7,806,685) (12,837,141) (2,393,942) Dividends and interest on equity (389,395) 489 Other comprehensive income (14,522) (14,522) (12,522) (13,641)	Other comprehensive									
Balances at 12/31/15 1,056,305 - 7,674,444 89,799 10,099 4 13,049,199 2,461,583 1 Equity pick-up 380,500 4,556 132,241 (23) 746 1 - (67,641) Merger (nota 1c) - 22,591 (7,806,685) (12,837,141) (2,393,942) Dividends and interest on equity (389,395) 489 Other comprehensive income (14,522) - (14,522)			-	` ' '	-	-	-	-	-	
Equity pick-up 380,500 4,556 132,241 (23) 746 1 - (67,641) Merger (nota 1c) - 22,591 (7,806,685) (12,837,141) (2,393,942) Dividends and interest on equity (389,395) 489 Other comprehensive income (14,522) (14,522)		, ,		, ,			-	-	-	(1,087
Merger (nota 1c) - 22,591 (7,806,685) (12,837,141) (2,393,942) Dividends and interest on equity (389,395) 489 Other comprehensive income (14,522) (14,522)						-		13,049,199	2,461,583	1,25
Dividends and interest on equity (389,395) 489 Other comprehensive income (14,522) (14,522)					` ,	746			, ,	
on equity (389,395) 489 Other comprehensive income (14,522) (14,522)	• ,		22,591	(7,806,685)	-	-	-	(12,837,141)	(2,393,942)	
Other comprehensive income (14,522) (Dividends and interest	,								
income (14,522) (**)	on equity	(389,395)	-	-	-	489	-	-	-	
	Other comprehensive									
Balances at 06/30/16 1,047,410 27,147 - 75,254 11,334 5 212,058 - 1.	income	-	-	-	(14,522)	-	-	-	-	(17
	Balances at 06/30/16	1,047,410	27,147	-	75,254	11,334	5	212,058	-	1,08

(1) Wholly-owned subsidiaries.
(2) Jointly-controlled subsidiaries.
(3) Goodwill: (i) R\$212,058 from partial spin-off of "Spanish and Figueira", which was reversed to the Company upon merger with Telefônica Data Brasil Holding S.A. (TDBH) in 2006; and (ii) R\$12,837,141 originated from the acquisition of GVTPart. (Note 3).
(4) Other investments (tax incentives and interest held in companies) are measured at fair value.
12) PROPERTY, PLANT AND EQUIPMENT, NET
Page. 25

NOTES TO THE QUARTERLY FINANCIAL STATEMENTS

Six-month period ended June 30, 2016

(In thousands of *Reais*, unless otherwise stated)

a) Breakdown, Changes and Depreciation Rates

		Company							
	Switching equipment	Transmission equipment and media		Infrastructure	Land	Other P&E assets	Estimated losses (1)	Assets and facilities unde construction	
Annual depreciation rate (%)	10.00 to 14.29		10.00 to 66.67	2.50 to 66.67	-	10.00 to 25.00			
Balances and changes: Balance at									
12/31/14	2,541,676	10,208,577	1,610,687	3,485,191	314,350	671,304	(156,592)	1,706,53	
Additions	6,546		59,409	23,165	-	93,723	-	2,137,29	
Write-offs, net	(893)	•	(1,788)	(583)					
Net transfers	546,719	, , ,	356,425	199,300	` ,	51,026	•	(2,521,996	
Depreciation (Note 24)	(243,465)	(711,939)	(456,144)	(280,787)	-	(110,555)	-	,	
Balance at									
06/30/15	2,850,583	, ,	1,568,589	3,426,286	•	•	(151,003)		
Additions	278	110,932	51,279	24,793		97,195		2,691,83	
Write-offs, net	(2,989)	(, ,	(1,041)	(1,629)	` ,	(627)	, ,	(9,258	
Net transfers	202,689		381,262	168,000		27,046		(2,221,985	
Depreciation	(254,520)	(773,218)	(469,296)	(245,918)	-	(116,872)	-		
Balance at									
12/31/15	2,796,041		1,530,793	3,371,532	•	•	(155,277)		
Additions Write-offs, net	1,364	109,376	47,429	24,299	-	106,193	(6,285)	2,009,50	
(3)	(1,159)	(11,105)	(70)	(98,702)	(201)	(339)	-	(11,897	
Net transfers	277,728	1,171,427		197,711		(51,219)		(2,018,633	
	(302,642)	(981,717)	(570,924)	(250,582)	-	(132,562)	-	•	

		- 3 3						
Depreciation (Note 24) Merger (Note							(
1c) Balance at	1,039,161	5,269,872	1,572,567	428,622	2,601	159,039	(331,956)	221,15
06/30/16	3,810,493	17,237,882	2,941,544	3,672,880	315,505	792,197	(493,518)	1,971,90
At 06/30/16 Cost Accumulated depreciation	19,711,317 (15,900,824)	48,745,646 (31,507,764)	14,962,447 (12,020,903)	, ,		3,975,324 (3,183,127)	(493,518) -	1,971,90
Total	3,810,493	17,237,882	2,941,544	3,672,880	315,505	792,197	(493,518)	1,971,90
At 12/31/15 Cost Accumulated	17,688,862	39,825,516	11,530,512	13,870,397	313,105	3,591,962	(155,277)	1,771,76
	(14,892,821) 2,796,041	(28,145,487) 11,680,029	•	(10,498,865) 3,371,532			- (155,277)	1,771,76
	Switching equipment		equipment /	Cons	solidated Land	Other P&E assets	Estimated losses (1)	Assets and facilitie unde construction
Annual depreciation rate (%)	8.33 to 20.00		10.00 to 66.67	2.50 to 66.67	-	10.00 to 66.67	-	
Balances and changes: Balance at 12/31/14 Additions Write-offs, net Net transfers Depreciation (Note 24)	2,541,917 71,185 (893) 659,592 (306,015)	251,254 (14,774)	1,628,337 155,381 (1,788) 364,446 (484,563)	3,486,935 28,582 (823) 84,019 (288,183)	314,350 - (52) (1,386)	715,553 103,082 (1,155) 153,065 (152,541)	5,589	1,714,73 ; 2,139,42; (17,742) (2,536,838)
Business	1,283,626	5,098,723	1,793,114	421,255	2,601	249,807	(64,350)	119,27

A free translation from Portuguese into English of Independent Auditor's Report on interim financial information pre

3,731,785 315,513

35,546

(3,689)

154,902

(263,085)

215

(22)

3,454,927

253,869

(12,044)

389,139

(699,809)

1,418,85

2,708,69

(2,271,415

(5,403)

1,067,811 (213,097)

(14,503)

(4,233)

147,067

(11,395)

(170,889)

31,304

(2)

Balance at 06/30/15

Additions

Write-offs, net

Net transfers

Depreciation

4,249,412

116,852

(3,569)

232,256

(324,924)

16,048,587

634,611

(2,772)

1,451,242

(1,034,258)

Edgar Filing: TELEFONICA BRASIL S.A. - Form 6-K

Business combination (2)	(311,068)	(120,406)	(239,973)	492	(1)	2,554	(262,316)	
Balance at							(
12/31/15	3,958,959				-		(494,149)	1,850,73
Additions	16,135	373,912	162,396	25,916	-	49,719	(6,369)	2,037,95
Write-offs, net		(10.001)	(440)	(05.707)	(004)		0.004	/40.000
(3)	(2,792)	(13,261)	(419)	(95,787)	,		6,821	(12,630
Net transfers	196,652	1,032,493	345,955	356,754	-	(169,532)	-	(1,867,024
Depreciation	(050.040)	(4.400.440)	(700 700)	(050,000)		(4.40.0.40)		
(Note 24)	(358,312)	(1,132,146)	(702,789)	(258,668)	-	(148,048)	-	
Balance at	0.040.040	47 000 000	0.054.050	0.004.400	045 504	700 504	(400.007)	0.000.00
06/30/16	3,810,642	17,238,002	2,951,252	3,684,166	315,504	798,591	(493,697)	2,009,03
At 06/30/16								
Cost	19,718,546	18 746 326	15,010,596	14,732,751	215 504	4 061 022	(403 607)	2,009,03
		(31,508,324)				(3,262,432)	(493,097)	2,009,03
accumulated	(13,907,904)	(31,300,324)	(12,039,344)	(11,040,303)	_	(3,202,432)	_	
Total	3,810,642	17,238,002	2,951,252	3,684,166	315 504	708 501	(493,697)	2,009,03
Total	3,010,042	17,230,002	2,331,232	3,004,100	313,304	7 30,33 1	(433,031)	2,003,03
At 12.31.15								
Cost	19,724,438	47,459,383	14,522,080	14.278.557	315.705	4,487,749	(494.149)	1,850,73
Depreciation	-, , , ,	,,,,	, - , 5 - 5	, -,	-,	, - , -	(- , -)	, = = = , = 0
•	(15,765,479)	(30,482,379)	(11,375,971)	(10,622,606)	_	(3,421,297)	-	
Total	3,958,959	,	•	•		1,066,452		1,850,73

Telefônica Brasil S. A.

NOTES TO THE QUARTERLY FINANCIAL STATEMENTS

Six-month period ended June 30, 2016

(In thousands of *Reais*, unless otherwise stated)

- (1) The Company and its subsidiaries recognized estimated loss for potential obsolescence of materials used in property and equipment maintenance, based on levels of historical use and expected future use.
- (2) These refer to amounts arising from business combinations, of which R\$7,970,117 is of GVTPart. (Note 3) and R\$3,217 of TGLog.
- (3) Net write-offs regarding "Infrastructure and Assets and Facilities under Construction" for the six-month period ended June 30, 2016 include the amount of R\$99,210 regarding the disposal of 1,655 towers owned by the Company to Towerco Latam do Brasil Ltda., a direct controlled subsidiary of Telefónica.

b) Property and equipment items given in guarantee

At June 30, 2016, consolidated property and equipment amounts given in guarantee for lawsuits amounted to R\$196,386 (R\$163,802 at December 31, 2015).

c) Capitalization of borrowing costs

At June 30, 2016 and December 31, 2015, the Company and its subsidiaries did not capitalize borrowing costs, as there were no qualified assets.

d) Reversible Assets

The STFC service concession arrangement establishes that all assets owned by the Company and that are essential for the provision of the services described in the referred arrangement are considered reversible assets and are deemed to be part of the service concession assets. These assets will be automatically returned to ANATEL upon termination of the service concession arrangement, according to the regulation in force. At June 30, 2016, estimated residual value of reversible assets was R\$7,867,885 (R\$7,855,868 at December 31, 2015), which comprised switching and transmission equipment and public use terminals, external network equipment, energy equipment and system and operation support equipment.

e) Financial Lease

Below are the amounts related to financial lease arrangements in which the Company is a lessee, segregated by type of property and equipment item.

		Consolidated					
	Annual		06/30/16			12/31/15	
	depreciation	P&E	Accumulated	Net	P&E	Accumulated	Net
	rates (%)	Cost	depreciation	balance	Cost	depreciation	balance
Transmission equipment and							
media	5%	219,520	(28,101)	191,419	219,520	(22,613)	196,907
Infrastructure	5.00% 8.33% to	8,195	(3,193)	5,002	6,674	(2,291)	4,383
Other assets Total	20,00%	149,657 377,372	(90,386) (121,680)	59,271 255,692	149,657 375,851	(85,224) (110,128)	64,433 265,723

NOTES TO THE QUARTERLY FINANCIAL STATEMENTS

Six-month period ended June 30, 2016

(In thousands of *Reais*, unless otherwise stated)

13) INTANGIBLE ASSETS, NET

a) Breakdown, Changes and Amortization Rates

	Indefinite		Company						
	useful life	Finite useful life							
	Goodwill	Software	Customer portfolio	Trademarks	Licenses	Other intangible assets	Software under development	То	
Annual amortization rate (%)	-	20.00	11.76	5.13	3.60 to 6.67	20.00			
Balances and changes: Balance at									
12/31/14	10,013,222	2,010,057	1,109,876	1,326,246	16,546,598	113	66,675	31,072,7	
Additions	-	220,836	-	-	116	-	193,728	414,6	
Write-offs, net Net transfers Amortization	 -	(8) 179,790	-	-	-	-	(179,111)	6	
(Note 24)	_	(390,257)	(124,283)	(42,104)	(451,283)	(81)	-	(1,008,00	
Balance at									
06/30/15	10,013,222	2,020,418	985,593	1,284,142	16,095,431	32	81,292	30,480,1	
Additions	-	365,017	-	-	-	10,002	157,367	532,3	
Write-offs, net	-	(23)	-	-	-	- (0.4.00)	-	(2	
Net transfers Amortization	-	174,893 (397,370)	- (124,283)	- (40,581)	- (460,349)	(3,108) (1,967)	(162,188)	9,5 (1,024,55	
Balance at		(557,570)	(124,200)	(40,501)	(400,040)	(1,507)		(1,024,00	
12/31/15 Additions Write-offs, net	10,013,222	2,162,935 245,586 (2,380)	861,310 - -	1,243,561 - -	15,635,082	4,959 7,770	76,471 316,460	29,997,5 569,8 (2,38	

Edgar Filing: TELEFONICA BRASIL S.A. - Form 6-K

Net transfers Amortization	-	400,819	-	-	-	(3,909)	(335,155)	61,7
(Note 24)	-	(434,942)	(210,462)	(51,935)	(457,146)	(2,454)	-	(1,156,93
Merger (Note 1c)	12,837,141	219,856	2,207,012	22,944	-	56,368	-	15,343,3
Balance at 06/30/16	22,850,363	2,591,874	2,857,860	1,214,570	15,177,936	62,734	57,776	44,813,1
At 06/30/16								
Cost Accumulated	22,850,363	13,436,747	4,513,278	1,660,433	20,052,123	275,828	57,776	62,846,5
amortization Total	<u>-</u> 22,850,363	(10,844,873) 2,591,874	,	,	(4,874,187) 15,177,936	(213,094) 62,734	- 57,776	(18,033,43 44,813,1
At 12/31/15								
Cost Accumulated	10,013,222	12,155,929	1,990,278	1,601,433	20,052,123	158,897	76,471	46,048,3
amortization	-	(9,992,994)	(1,128,968)	(357,872)	(4,417,041)	(153,938)	-	(16,050,81
Total	10,013,222	2,162,935	861,310	1,243,561	15,635,082	4,959	76,471	29,997,5

NOTES TO THE QUARTERLY FINANCIAL STATEMENTS

Six-month period ended June 30, 2016

(In thousands of *Reais*, unless otherwise stated)

	lo definite			Conso	lidated				
	Indefinite useful life		Finite useful life						
	Goodwill	Software	Customer portfolio	Trademarks	Licenses	Other intangible assets	Software under development	То	
Annual amortization rate (%)	-	20.00	11.76 to 12.85	5.13 to 66.67	3.60 to 6.67	5.00 to 20.00	-		
Balances and changes: Balance at									
12/31/14 Additions	10,225,280	2,012,636 229,935	1,109,876	1,326,246	16,546,598 116	113	66,675 193,728	31,287,4	
Write-offs, ne	- + -	(9)	-	_	110	-	193,720	423,7	
Net transfers	-	164,990		_	_	-	(179,111)	(14,12	
Amortization		101,000					(170,111)	(1 1 , 1 2	
(Note 24) Business	-	(401,146)	(179,314)	(48,270)	(451,283)	(2,074)	-	(1,082,08	
combination									
(1)	12,033,863	209,051	2,414,000	37,000	-	139,977	-	14,833,8	
Balance at									
06/30/15	22,259,143	2,215,457	3,344,562	1,314,976	16,095,431	138,016	81,292	45,448,8	
Additions Write-offs, ne	<u>-</u>	421,595 (43)	_	-	-	18,976	157,367	597,9	
Net transfers	-	181,156	_	_	_	(6,396)	(162,188)	(4 12,5	
Amortization Business	-	(433,407)	(299,061)	(60,637)	(460,349)	(6,168)	(102,100)	(1,259,62	
combination (1) Balance at	803,278	965	109,000	22,000	-	(127,774)	-	807,4	
12/31/15 Additions Write-offs, ne	23,062,421 - t -	2,385,723 264,288 (2,383)	3,154,501 - -	1,276,339 - -	15,635,082 - -	16,654 15,751 (11)	76,471 316,460	45,607,1 596,4 (2,39	

A free translation from Portuguese into English of Independent Auditor's Report on interim financial information prepared to the property of the contract of t

Net transfers Amortization	-	399,954	-	-	-	32,990	(335,155)	97,7
(Note 24) Balance at	-	(454,213)	(296,641)	(61,769)	(457,146)	(2,648)	-	(1,272,41
03/31/16	23,062,421	2,593,369	2,857,860	1,214,570	15,177,936	62,736	57,776	45,026,6
Balance at 06/30/16								
Cost Accumulated	23,062,421	13,478,574	4,513,278	1,660,433	20,052,123	275,836	57,776	63,100,4
amortization		(10,885,205)	, ,		(4,874,187)	(213,100)		(18,073,77
Total	23,062,421	2,593,369	2,857,860	1,214,570	15,177,936	62,736	57,776	45,026,6
At 12/31/15 Cost Accumulated	23,062,421	12,824,884	4,513,278	1,660,433	20,052,123	181,177	76,471	62,370,7
amortization Total	23,062,421	(10,439,161) 2,385,723	, ,	,	(4,417,041) 15,635,082	(164,523) 16,654	- 76,471	(16,763,59 45,607,1

(1) This refers to amounts arising from business combinations, of which R\$15,640,394 is of GVTPart., including goodwill (Note 3) and R\$966 of TGLog.

b) Breakdown of Goodwill

	Company	Consolidated
Ajato Telecomunicação Ltda.	149	149
Spanish e Figueira (merged with TDBH) (1)	-	212,058
Santo Genovese Participações Ltda. (2)	71,892	71,892
Telefônica Televisão Participações S.A. (3)	780,693	780,693
Vivo Participações S. A. (4)	9,160,488	9,160,488
GVT Participações S. A. (5)	12,837,141	12,837,141
Total	22,850,363	23,062,421

- (1) Goodwill from partial spin-off of "Spanish and Figueira", which was reversed to the Company upon merger with Telefônica Data Brasil Holding S.A. (TDBH) in 2006.
- (2) Goodwill generated from the acquisition of equity control in Santo Genovese Participações (parent company of Atrium Telecomunicações Ltda.), in 2004.

23ga / 11111gr / 2121 8711 871 871 871 871 871
(3) Goodwill generated from the acquisition of Telefônica Televisão Participações (formerly Navytree) merged in 2008, economically based on a future profitability analysis.
(4) Goodwill generated from the acquisition/merger of Vivo Participações in 2011.
(5) Goodwill generated from the acquisition of GVT Participações in 2015 (Note 3).
14) PERSONNEL, SOCIAL CHARGES AND BENEFITS
Page. 29

NOTES TO THE QUARTERLY FINANCIAL STATEMENTS

Six-month period ended June 30, 2016

(In thousands of *Reais*, unless otherwise stated)

	Company		Consolid	dated
	06/30/16	12/31/15	06/30/16	12/31/15
Salaries and wages	42,261	27,512	44,024	58,201
Social charges and benefits	450,170	265,100	461,391	383,834
Profit sharing	173,727	205,124	176,791	232,404
Share-based payment plans (note 31)	47,779	39,898	47,904	39,987
Other compensation	79,436	2,197	79,436	4,228
Total	793,373	539,831	809,546	718,654
Current	765,811	520,023	781,899	698,846
Non-current	27,562	19,808	27,647	19,808

15) TRADE ACCOUNTS PAYABLE

	Company		Consolidated	
	06/30/16 12/31/15		06/30/16	12/31/15
Sundry suppliers	6,348,106	6,374,471	6,590,249	7,438,202
Amounts payable	277,700	148,793	277,599	165,648
Interconnection / interlink (1)	395,277	421,650	395,277	520,816
Related parties (Note 29)	452,533	552,033	369,360	316,311
Total	7,473,616	7,496,947	7,632,485	8,440,977
Current	7,405,874	7,496,947	7,564,743	8,373,235
Non-current	67,742	-	67,742	67,742

⁽¹⁾ The amount recorded as non-current refers to the judicial proceeding filed against SMP operators in which GVT claims the reduction of VU-M amount. On October 15, 2007, GVT obtained an injunction for depositing with the courts the difference between R\$0.2899 of R\$0.3899 per minute of VC1 calls and the amount effectively charged by SMP operators. The amounts of such deposits are recognized in assets as "Judicial deposits and garnishments".

16) TAXES, CHARGES AND CONTRIBUTIONS

	Company		Conso	lidated
	06/30/16	12/31/15	06/30/16	12/31/15
Income taxes	-	10,094	18,497	58,666
Income and social contribution taxes				
payable	-	10,094	18,497	58,666
Indirect taxes	1,564,310	1,222,615	1,648,642	1,744,354
ICMS	1,060,909	904,637	1,095,435	1,186,818
PIS and COFINS	343,105	215,235	381,817	382,123
Fust and Funttel	87,695	35,881	87,702	86,317
ISS, CIDE and other taxes	72,601	66,862	83,688	89,096
Total	1,564,310	1,232,709	1,667,139	1,803,020
Current	1,505,615	1,175,293	1,581,106	1,716,002
Non-current	58,695	57,416	86,033	87,018

17) DIVIDENDS AND INTEREST ON EQUITY (IOE)

NOTES TO THE QUARTERLY FINANCIAL STATEMENTS

Six-month period ended June 30, 2016

(In thousands of *Reais*, unless otherwise stated)

a) Dividends and Interest on Equity Receivable

Breakdown:

	Compa	Company		
	06/30/16	12/31/15		
AIX	-	489		
TData	18,156	18,156		
Total	18,156	18,645		

Changes:

	Company	Consolidated
Balance at 12/31/15	18,645	489
2015 supplementary dividends of TData	389,395	=
Reversal of dividends approved by AIX	(489)	(489)
Receipt of dividends and interest on equity	(389,395)	-
Balance at 06/30/16	18,156	-

For the cash flow statement, interest on equity and dividends received from subsidiary are allocated to "Investment Activities."

b) Dividends and Interest on Equity Payable

Breakdown:

	Company/Cor	ısolidated
	06/30/16	12/31/15
Telefónica Internacional S.A.	964,416	455,371
Telefónica S.A.	1,084,208	471,238

SP Telecomunicações Participações Ltda	732,123	345,689
Telefónica Chile S.A.	2,041	964
Non-controlling shareholders	1,431,943	936,100
Total	4,214,731	2,209,362

Changes:

Company/ Consolidated Balance at 12/31/15 2,209,362 2015 supplementary dividends 1,287,223 Interim interest on equity (net of IRRF) 780,300 Unclaimed dividends (66,060)Payment of dividends and interest on equity (917)IRRF on shareholders exempt/immune from interest on equity 4,823 Balance at 06/30/16 4,214,731

For the cash flow statement, interest on equity and dividends paid to shareholders are allocated to "Financing Activities."

Interest on equity and dividends not claimed by shareholders expire within 3 years from the initial payment date. Should dividends and interest on equity expire, these amounts are recorded in retained earnings for later distribution.

18) PROVISIONS AND CONTINGENCIES

NOTES TO THE QUARTERLY FINANCIAL STATEMENTS

Six-month period ended June 30, 2016

(In thousands of *Reais*, unless otherwise stated)

The Company and its subsidiaries are parties to administrative and judicial proceedings and labor, tax and civil claims filed in different courts. The Management of the Company and its subsidiaries, based on the opinion of legal counsel, recognized provisions for those cases which an unfavorable outcome is considered probable.

Breakdown of changes in provisions for cases which an unfavorable outcome is probable, in addition to contingent liabilities and provisions for dismantling, are as follows:

			(Jompany		
Provisions for contingencies						
			_	Contingent	Provision for	
			Civil and	liabilities	decommissioning	
	Labor	Tax	regulatory	(PPA) (1)	(2)	Total
Balances at 12/31/14	1,013,126	2,379,898	1,197,471	277,608	246,929	5,115,032
Inflows	203,399	122,274	352,722	-	37,332	715,727
Write-offs due to payment	(141,788)	-	(191,195)	-	-	(332,983)
Write-offs due to reversal	(36,855)	(22)	(110,728)	(7,332)	(8,143)	(163,080)
Monetary restatement	46,127	103,268	87,554	5,512	-	242,461
Balances at 06/30/15	1,084,009	2,605,418	1,335,824	275,788	276,118	5,577,157
Inflows	156,140	51,511	392,580	-	286,650	886,881
Write-offs due to payment	(133,863)	(76,471)	(154,520)	-	-	(364,854)
Write-offs due to reversal	(24,707)	(33)	(104,238)	(7,401)	(264,017)	(400,396)
Monetary restatement	58,913	104,499	91,112	18,596	-	273,120
Balances at 12/31/15	1,140,492	2,684,924	1,560,758	286,983	298,751	5,971,908
Inflows	207,448	177,134	385,354	7,357	11,472	788,765
Write-offs due to payment	(157,439)	(104,629)	(179,073)	-	-	(441,141)
Write-offs due to reversal	(30,303)	(5,244)	(143,350)	(3,637)	(1,348)	(183,882)
Monetary restatement	63,527	97,378	112,224	23,067	26,605	322,801
Merger (note 1c)	35,236	14,597	97,985	555,486	89,541	792,845
Balances at 06/30/16	1,258,961	2,864,160	1,833,898	869,256	425,021	7,251,296

Company

Edgar Filing: TEI	LEFONICA BRASIL	. S.A.	- Form 6-K
-------------------	-----------------	--------	------------

At 06/30/16 Current Non-current	130,133 1,128,828	2,864,160	878,581 955,317	- 869,256	- 1,008,714 425,021 6,242,582
At 12/31/15 Current Non-current	121,562 1,018,930	- 2,684,924	772,507 788,251	- 286,983	- 894,069 298,751 5,077,839

NOTES TO THE QUARTERLY FINANCIAL STATEMENTS

Six-month period ended June 30, 2016

(In thousands of *Reais*, unless otherwise stated)

Consolidated Provisions for contingencies						
	Contingent Provision for					
			Civil and	liabilities	decommissioning	
	Labor	Tax	regulatory	(PPA) (1)	(2)	Total
Balances at 12/31/14	1,013,126	2,396,041	1,197,471	277,608	251,684	5,135,930
Inflows	204,242	122,274	362,160	4,550	37,332	730,558
Write-offs due to payment	(143,245)	-	(202,216)	-	-	(345,461)
Write-offs due to reversal	(37,683)	(22)	(110,728)	(7,332)	(8,143)	(163,908)
Monetary restatement	46,127	104,437	88,040	7,769	13,824	260,197
Business combination (3)	15,739	2,834	80,377	429,078	85,562	613,590
Balances at 06/30/15	1,098,306	2,625,564	1,415,104	711,673	380,259	6,230,906
Inflows	184,064	80,171	425,778	18,761	293,842	1,002,616
Write-offs due to payment		(76,471)	(170,590)	-	-	(398,787)
Write-offs due to reversal	(25,450)	(33)	(110,179)	(7,401)	(264,018)	(407,081)
Monetary restatement	58,918	106,960	92,938	37,279	(4,662)	291,433
Business combination (3)	2,039	-	-	83,570	-	85,609
Balances at 12/31/15	1,166,151	2,736,191	1,653,051	843,882	405,421	6,804,696
Inflows	225,346	177,134	400,581	12,685	11,472	827,218
Write-offs due to payment	(163,267)	(118,799)	(188,852)	-	-	(470,918)
Write-offs due to reversal	(30,407)	(5,244)	(143,389)	(10,006)	(14,044)	(203,090)
Monetary restatement	63,686	94,487	113,390	22,695	26,928	321,186
Balances at 06/30/16	1,261,509	2,883,769	1,834,781	869,256	429,777	7,279,092
At 06/30/16						
Current	130,133	-	878,581	-	-	1,008,714
Non-current	1,131,376	2,883,769	956,200	869,256	429,777	6,270,378
Δ+ 12/31/15						
	128 652	_	785 725	_	_	914 377
	,	2.736.191	,	843.882	405.421	,
At 12/31/15 Current Non-current	128,652 1,037,499	2,736,191	785,725 867,326	- 843,882	- 405,421	914,377 5,890,319

⁽¹⁾ These refer to contingent liabilities arising from Purchase Price Allocation (PPA) generated in the acquisition of the controlling interest of Vivo Participações in 2011 and of GVTPart. (note 3).

- (2) These refer to costs to be incurred to return sites used for installing towers, equipment and buildings to their owners, in the same condition as when the original lease agreement was signed.
- (3) These refer to amounts arising from business combinations, of which R\$697,160 is for GVTPart. (note 3) and R\$2,039 for TGLog.

18.1) Labor Provisions and Contingencies

	Amounts involved					
	Company Consolidat			dated		
Nature/Degree of Risk	06/30/16	12/31/15	06/30/16	12/31/15		
Probable provisions	1,258,961	1,140,492	1,261,509	1,166,151		
Possible contingencies	344,413	226,731	355,923	340,643		

Labor provisions and contingencies involve labor claims filed by former employees and employees at outsourced (the latter alleging subsidiary or joint liability) claiming for, among other issues, overtime, salary equalization, post-retirement benefits, allowance for health hazard and risk premium, and matters relating to outsourcing.

The Company is also a defendant in labor claims filed by retired former employees who are covered by the Retired Employees Medical Assistance Plan ("PAMA"), who among other things are demanding the cancellation of amendments to this plan. Most of these claims await a decision by the Regional Labor Court of São Paulo and the Superior Labor Court. Based on the opinion of its legal counsel and recent decisions of the courts, management considers the risk of loss in these cases as possible. No amount has been allocated for these claims, since is not possible to estimate the cost to the Company in the event of loss.

Additionally, the Company is party to Public Civil Actions filed by the Labor Public Prosecutor's Office, mainly in relation to the determination that the Company must cease the engagement of intermediaries to carry out its core activities. No amounts were allocated to the possible degree of risk in these Public Civil Actions in the above table, since at this stage of the proceedings it is not possible to estimate the cost to the Company in the event of loss.

NOTES TO THE QUARTERLY FINANCIAL STATEMENTS

Six-month period ended June 30, 2016

(In thousands of *Reais*, unless otherwise stated)

18.2) Tax Provisions and Contingencies

	Amounts involved				
	Comp	oany	Consolidated		
Nature/Degree of Risk	06/30/16	12/31/15	06/30/16	12/31/15	
Probable provisions	2,864,160	2,684,924	2,883,769	2,736,191	
Federal	2,703,173	2,539,050	2,722,782	2,559,770	
State	133,414	127,505	133,414	156,444	
Municipal	27,573	18,369	27,573	19,977	
Possible contingencies	29,049,529	23,790,290	29,528,673	26,620,066	
Federal	6,598,914	5,164,158	6,612,569	5,908,994	
State	13,918,199	11,317,423	14,281,780	12,921,976	
Municipal	846,933	730,030	847,246	769,113	
ANATEL	7,685,483	6,578,679	7,787,078	7,019,983	

Probable tax contingencies

Federal Taxes

The Company and/or its subsidiaries are parties to administrative and judicial proceedings relating to: (i) statements of dissatisfaction resulting from failure to approve requests for compensation and refund request; (ii) social contributions on alleged failure to withhold 11% of the value of invoices received from service providers hired through transfer of labor; (iii) CIDE levied on the remittance of amounts abroad related to technical and administrative assistance and similar services, etc., and royalties; (iv) failure to include costs of interconnection and industrial use of dedicated lines in the calculation base for FUST and FUNTTEL; (v) contributions to the Empresa Brasileira de Comunicação created by Law No. 11.652/08; (vi) Fistel (TFI and TFF) charges on mobile stations; (vii) withholding tax (IRRF) on interest on equity; (viii) Public Charge for Management of Numbering Resources (PPNUM) applied by ANATEL, under Resolution No. 451/06; (ix) Social Investment Fund (FINSOCIAL) offset amounts; (x) failure to withhold social contribution on services provided, for compensation, salaries and other contribution salaries; (xi) COFINS, which is payable on the adoption of turnover as a basis of calculation, without accounting for financial

income; (xii) additional charged to the PIS and COFINS calculation base, and on the COFINS rate, as required by Law No. 9.718/98; (xiii) income tax; and (xiv) contribution in support of broadcasting (EBC).

At June 30, 2016, consolidated provisions totaled R\$2,722,782 (R\$2,559,770 at December 31, 2015).

State Taxes

The Company and/or its subsidiaries are parties to administrative and judicial proceedings referring to: (i) ICMS tax credits on electricity and other ICMS credits without documentation; (ii) telecommunications services not subject to ICMS; (iii) disallowance of ICMS on tax incentives for cultural projects; (iv) an administrative environmental fine; (v) disallowance of ICMS credit referring to Agreement 39; (vi) co-billing; (vii) tax rate differences; (viii) reversal of ICMS credit on fixed assets; and (ix) ICMS on rent of infrastructure necessary for internet (data) services.

At June 30, 2016, consolidated provisions totaled R\$133,414 (R\$156,444 at December 31, 2015).

Municipal Taxes

The Company and/or its subsidiaries are parties to various municipal tax proceedings, at the judicial level, referring to: (i) Property tax (IPTU); (ii) Services tax (ISS) on equipment leasing services, non-core activities and supplementary activities; (iii) surveillance, control and monitoring fee ("TVCF"); and (iv) withholding of ISS on contractors' services.

At June 30, 2016, consolidated provisions totaled R\$27,573 (R\$19,977 at December 31, 2015).

Telefônica Brasil S. A.

NOTES TO THE QUARTERLY FINANCIAL STATEMENTS

Six-month period ended June 30, 2016

(In thousands of *Reais*, unless otherwise stated)

Possible tax contingencies

Management and its legal counsel understand that losses are possible in the following federal, state, municipal and ANATEL proceedings:

Federal Taxes

The Company and/or its subsidiaries are parties to various administrative and judicial proceedings, at the federal level, which are awaiting decisions in different court levels.

The most important of these proceedings are: (i) statements of dissatisfaction resulting from failure to approve requests for compensation submitted by the Company; (ii) INSS (social security contribution) on compensation payment for salary losses arising from the "Plano Verão" and the "Plano Bresser", SAT, social security amounts owed to third parties (INCRA and SEBRAE), supply of meals to employees, withholding of 11% (assignment of labor); (iii) IRRF on the funds remittance abroad related to technical services and to administrative support and similar services, etc., and royalties; (iv) PIS levied on roaming; (v) CPMF levied on operations resulting from technical cooperation agreement with the National Treasury Department ("STN") (offsetting through the Integrated System of Federal Government Financial Administration - SIAFI) and on foreign exchange contracts required by the Central Bank of Brazil; (vi) IRPJ and CSLL related to deductions of revenues from provision reversals; (vii) income and social contribution taxes (IRPJ and CSLL) - disallowance of costs and sundry expenses not evidenced; (viii) deduction of COFINS on swap operation losses; (ix) PIS / COFINS accrual basis versus cash basis; (x) corporate income tax (IRPJ) owing on over-payments to FINOR, FINAN and FUNRES; (xi) IRPJ on derivatives transactions; (xii) IRPJ and CSLL, disallowance of expenses on goodwill paid for the acquisition of Celular CRT S.A. and the privatization process and corporate restructuring of Vivo S.A., and for the takeovers of Navytree and TDBH; (xiii) goodwill on the acquisition of GVT Holding by Vivendi; (xiv) ex-tariff, cancellation of the benefits under CAMEX Resolution No. 6, increase in the import duty from 4% to 28%; (xv) IPI levied on shipment of fixed access units from the Company's establishment to customers under the free lease system; (xvi) PIS and COFINS levied on value-added services and monthly subscription services; (xvii) INSS on Stock Options requirement of social security contributions on amounts paid to employees under the stock option plan; (xviii) IOF - required on loan transactions, inter-company loans and credit transactions; and (xix)

Contribution in support of broadcasting (EBC).

At June 30, 2016, consolidated amounts involved totaled R\$6,612,569 (R\$5,908,994 at December 31, 2015).

State Taxes

The Company and/or its subsidiaries are parties to various administrative and judicial proceedings, at the state level, which are awaiting decisions in different court levels.

The most important of these proceedings are: (i) tax on the supply of facilities, utility and convenience services and leasing of Speedy modems; (ii) international calls (DDI); (iii) undue credit related to purchase of fixed assets and failure to reverse a proportion of the credit, and collection of ICMS on interstate transfers of fixed assets between subsidiaries: (iv) amounts unduly appropriated as late payments of ICMS: (v) services provided outside São Paulo state with payment of ICMS to the State of São Paulo; (vi) co-billing; (vii) tax substitution based on fictitious tax basis (tax guideline); (viii) use of credits from electricity purchases; (ix) core activities, value-added and supplementary services (Agreement 69/98); (x) tax credits for challenges/opposition referring to telecommunications services not provided or charged in error (Agreement 39/01); (xi) goods shipped at values below purchase price (unconditional discounts); (xii) deferred collection of ICMS on interconnection (Declaration of Transit and Services Provided - DETRAF); (xiii) credits from tax benefits granted by other federal bodies; (xiv) disallowance of tax incentives related to cultural projects: (xv) transfer of assets between own establishments: (xvi) credits for tax on communication services used in providing services of the same nature; (xvii) cards donation for pre-paid service activation; (xviii) reversal of credit arising from free lease transactions, in transfer of networks (uses by the Company itself and exemption for public bodies); (xix) Detraf fine; (xx) ICMS on own consumption; (xxi) ICMS on exemption for public bodies; (xxii) issue of tax receipts with negative ICMS values due to granting of conditional discounts; (xxiii) rewriting of tax ledger without advance authorization from tax authorities; (xxiv) on signing; and (xxv) tax on unmeasured services.

Telefônica Brasil S. A.

NOTES TO THE QUARTERLY FINANCIAL STATEMENTS

Six-month period ended June 30, 2016

(In thousands of *Reais*, unless otherwise stated)

At June 30, 2016, consolidated amounts involved totaled R\$14,281,780 (R\$12,921,976 at December 31, 2015).

Municipal Taxes

The Company and/or its subsidiaries are parties to various administrative and judicial proceedings, at the municipal level, which are awaiting decisions in different court levels.

The most important of these proceedings are: (i) ISS on non-core activity, value-added and supplementary services; (ii) ISS withholding at source; (iii) IPTU; (iv) land use tax; (v) various municipal charges; (vi) charge for use of mobile network and lease of infrastructure; (vii) advertising services; (viii) services provided by third parties; (ix) advisory services in corporate management provided by Telefónica International; (x) ISS on calls identification and mobile phone licensing services; and (xi) ISS on full-time services, provisions, returns and cancelled tax receipts.

At June 30, 2016, consolidated amounts involved totaled R\$847,246 (R\$769,113 at December 31, 2015).

<u>ANATEL</u>

Universal Telecommunications Services Fund ("FUST")

Injunctions for recognition of the right not to include charges for interconnection and industrial use of dedicated lines (EILD) in the calculation base for FUST, as provided for under Precedent No. 7, of December 15, 2005, for non-compliance with the provisions of Article 6, sole paragraph, of Law No. 9.998/00, awaiting a decision in the court of appeal.

Various delinquency notices were issued by ANATEL in the administrative level to collect charges on interconnections, EILD and other revenues not earned from the provision of telecommunication services.

At June 30, 2016, consolidated amounts involved totaled R\$3,995,234 (R\$3,647,291 at December 31, 2015).

Fund for Technological Development of Telecommunications ("FUNTTEL")

The Company and/or its subsidiaries are parties to administrative and judicial proceedings, awaiting judgment in the lower administrative court and court of appeal. These proceedings concern the collection of a contribution to FUNTTEL on other revenues (not from telecommunications), and income and expenses transferred to other operators (interconnection).

At June 30, 2016, consolidated amounts involved totaled R\$1,066,537 (R\$911.836 at December 31, 2015).

Telecommunications Inspection Fund ("FISTEL")

ANATEL collects TFI in the event of extension of the validity periods of licenses to use telephone exchanges for fixed switched telephone services and of the right to use radiofrequencies for personal mobile phone services.

This collection is based on ANATEL's understanding that such extensions trigger a liability to TFI. The Company understands that this collection is improper, and is challenging the charge in court.

At June 30, 2016, consolidated amounts involved totaled R\$2,719,485 (R\$2,455,229 at December 31, 2015), excluding the corresponding court deposits..

Public Charge for Management of Numbering Resources ("PPNUM")

The Company, along with other mobile operators in Brazil, has filed a challenge to the collection of PPNUM by ANATEL, which is in the nature of a charge. The Company made a judicial deposit referring to the amounts due. On April 23, 2009 the court ruled in favor of the operators, and the case is now awaiting judgment in the court of appeal.

Telefônica Brasil S. A.

NOTES TO THE QUARTERLY FINANCIAL STATEMENTS

Six-month period ended June 30, 2016

(In thousands of *Reais*, unless otherwise stated)

At June 30, 2016, consolidated amounts involved totaled R\$5,822 (R\$5,627 at December 31, 2015).

18.3) Civil and Regulatory Provisions and Contingencies

	Amounts involved				
	Comp	any	Consoli	dated	
Nature/Degree of Risk	06/30/16	12/31/15	06/30/16	12/31/15	
Probable provisions	1,833,898	1,560,758	1,834,781	1,653,051	
Civil	1,098,776	965,730	1,099,659	1,010,356	
Regulatory	735,122	595,028	735,122	642,695	
Possible contingencies	7,276,288	6,020,956	7,277,426	6,297,944	
Civil	2,874,452	2,488,761	2,875,590	2,581,838	
Regulatory	4,401,836	3,532,195	4,401,836	3,716,106	

Provisions for probable civil contingencies

- The Company and/or its subsidiaries are parties to proceedings involving rights to the supplementary amounts from shares calculated on network expansion plans since 1996 (share supplement proceedings). These proceedings are at different stages: 1st level court, court of justice and superior court of justice. At June 30, 2016, consolidated provisions totaled R\$235,026 (R\$190,004 at December 31, 2015).
- The Company and/or its subsidiaries are parties to various civil proceedings related to consumers at the administrative and judicial level, referring to failure to supply services and/or products sold. At June 30, 2016, consolidated provisions totaled R\$441,796 (R\$435,782 at December 31, 2015).

• The Company and/or its subsidiaries are parties to various civil proceedings of non-consumer at administrative and judicial level, all arising in the ordinary course of business. At June 30, 2016, consolidated provisions totaled R\$422,837 (R\$384,570 at December 31, 2015).

<u>Provisions for probable regulatory contingencies</u>

The Company and GVTPart. are parties to administrative proceedings against ANATEL, filed based on alleged failure to meet sector regulations, and to judicial proceedings to discuss sanctions applied by ANATEL at the administrative level. At June 30, 2016, consolidated provisions totaled R\$735,122 (R\$642,695 at December 31, 2015).

Possible civil contingencies

Management and its legal counsel understand that losses are possible in the following civil proceedings:

• A Public Civil Action involving the Company related to the Community Telephone Plan ("PCT"), on possible rights to indemnify acquirers of expansion plans and did not receive shares in return for its financial investments, in the municipality of Mogi das Cruzes. The total consolidated amount approximates to R\$471,756 at June 30, 2016 (R\$421,085 at December 31, 2015). The Court of Justice of São Paulo ("TJSP") overturned the decision and judged the case inadmissible. The Mogi das Cruzes Municipal Telephony Association ("plaintiff" or "Association") filed a special appeal against the decision of the TJSP. On December 7, 2015, the Association's appeal was turned down by the Superior Court of Justice. The Association has sought an Amendment of Judgment which were not known by the Superior Court on March 17, 2016. On April 15, 2016, transitioned decision became final, not allowing more resources.

Telefônica Brasil S. A.

NOTES TO THE QUARTERLY FINANCIAL STATEMENTS

Six-month period ended June 30, 2016

(In thousands of *Reais*, unless otherwise stated)

- A Class Action filed by the Association of Participants in SISTEL ("ASTEL") in the State of São Paulo, challenging changes made in the Company's Retired Employees' Medical Assistance Plan ("PAMA") and, briefly summarized, claim for the reestablishment of the prior status quo ante. The process is still in the appeal stage, waiting for Interlocutory Appeal judgment filed by Company against admissibility decision of the special and extraordinary appeals filed in the face as the 2nd degree decision, which reversed the dismissal sentence. The value is inestimable and the requests illiquid for its unenforceability, considering that involves returning the conditions of the previous plan.
- Civil Public Actions filed by ASTEL in the State of São Paulo and by the National Federation of Associations of Retired Employees, Pensioners and Members of Pension Funds in the Telecommunications Sector ("FENAPAS"), both against Sistel, the Company and other operators, in order to annul the spin-off of a PBS private pension plan, alleging, in brief, the "dismantling of the Sistel Foundation's supplementary pension system", which had originated a number of specific minor PBS plans mirroring, corresponding to allocation of funds arising from a technical surplus and tax contingency existing at the time of the spin-off. The amount cannot be estimated and the claims are gross because they are unenforceable, given that they involve a return to the spun-off assets of Sistel consisting of the telecommunications operators belonging to the former Telebrás System.
- The São Paulo State Prosecutor's Office filed a public civil action claiming indemnity for moral and material damage suffered by all users of telecommunications services from 2004 to 2009 due to the poor quality of service and failures in the communications system. The Prosecutor's Office suggested that a fine of R\$1 billion should be imposed. The decision handed down on April 20, 2010 was for an indemnity to be paid for damage suffered by all users registering as parties to the action. Company filed an appeal that on April,13, 2015 was judged, and by unanimous vote retired the first degree sentence to reject the demand. The prosecution appealed against the judgment of the Appeal, filed a special and extraordinary appeals. Present counterarguments to the special and extraordinary appeals were not admitted, awaiting intimation about possible an appeal by prosecutors.

Alternatively, if the number users registering within a year were not compatible with the extent of the damage caused, the judge determined an amount of R\$60 million to be deposited in the Special Expense Fund to Indemnify Damage to Collective Interests. It is not possible to estimate the number of consumers that may apply for individual registration, or the amounts that they may claimed. The parties have appealed. The effects of the sentence are suspended. No value has been assigned in the above table on the possible

risk from this public civil action because, at present, it is not possible to estimate the cost to the Company in the event of loss, and it is equally not possible to set up a provision. On April 13, 2015, the Company's appeal was judged, and the court unanimously overturned the lower court's conviction of the Company to pay the moral and material damage supposedly suffered by all the consumers affected by the "problems" in the services provided. The Prosecutor's Office filed a special and extraordinary appeal and we have filed counterarguments.

- The Company is a party to civil proceedings in various levels, in which individual users, consumer rights associations or PROCON are making demands related to services supplied, and to other cases involving miscellaneous issues in the normal course of business. At June 30, 2016, consolidated provisions totaled R\$2,388,649 (R\$2,146,850 at December 31, 2015).
- TGLog is a party to a civil execution action in the 3rd Civil Court of Barueri (SP) alleging lack of payment of trade bills for transportation services. TGLog's defense is that it made legitimate deductions from the trade bills for breaches of contract and losses caused by damage to its customers' goods transported by the plaintiff, which is also the subject of another lawsuit. At June 30, 2016, the amount was R\$1,138 (R\$1,022 at December 31, 2015).
- The Company has received tax assessment notices related to noncompliance with the Customer Service Decree ("SAC"). We are currently litigating several cases (administrative and judicial proceedings). At June 30, 2016 the consolidated amount was R\$14,047 (R\$12,881 at December 31, 2015).

Telefônica Brasil S. A.

NOTES TO THE QUARTERLY FINANCIAL STATEMENTS

Six-month period ended June 30, 2016

(In thousands of *Reais*, unless otherwise stated)

• Intelectual Property: On November 20, 2001, Lune Projetos Especiais Telecomunicação Comércio e Ind. Ltda ("Lune"), a Brazilian company, filed an action on against 23 telecommunications operators of mobile services, claiming to own the patent for caller identifier and the "Bina". The purpose of that lawsuit was to interrupt provision of such service by operators of mobile services and to seek indemnification equivalent to the amount paid by consumers for using the service.

The court issued an unfavorable judgment determining that the Company should refrain from selling mobile phones with caller identifier service ("Bina"), subject to daily fine of R\$10,000.00 in case of noncompliance. In addition, the Company must pay indemnification for royalties to be calculated in settlement.. All parties filed motions for clarification and Lunes' sought injunctive relief as appropriate at this stage of the proceedings. Lunes filed an interlocutory appeal in relation to this decision, which granted suspensive effect to the injunctive relief and suspended the effects of the unfavorable decision until final judgment of the Appeal. that was approved on June, 30, 2016 by the 4th Chamber of the Court of Justice of the Federal District, to annul the first instance decision and refer the case to the first instance to perform a new skill. pending trial. The extent of any liability that may arise from this claim cannot be determined at this point in time.

• The Company and other wireless telecommunications operators, are defendants in several lawsuits filed by public prosecutors and consumer protection associations challenging imposition of a period in which prepaid minutes may be used. The complainants claim that prepaid minutes should not expire after a specific period of time. Contradictory decisions have been made by the courts, although we believe that our criteria for imposing a period determination comply with ANATEL regulations. Based on the opinion of our legal advisors, we understand the probability of the class actions having an unfavorable outcome is remote.

Possible Regulatory contingencies

Management and its legal advisors understand that the chances of losing the following cases involving regulatory matters may be rated 'possible':

• The Company and GVTPart. are parties to administrative proceedings filed by ANATEL alleging noncompliance with the obligations set forth in industry regulations, as well as legal claims which discuss

the sanctions applied by ANATEL at the administrative sphere. At June 30, 2016, the consolidated amount was R\$4,401,836 (R\$3,716,106 for the Company at December 31, 2015).

• Administrative and judicial proceedings discussing payment of 2% charge on interconnection services revenue arising from the extension of right of use of SMP related radio frequencies. Under clause 1.7 of the authorization term that grant right of use of SMP related radio frequencies, the extension of right of use of such frequencies entails payment every two years, during the extension period (15 years) of a 2% charge calculated on net revenues from the service provider's Basic and Alternative Plans of the service company, determined in the year before that of payment.

However, ANATEL determined that in addition to revenues from Service Plans, the charge corresponding to 2% should also be levied on interconnection revenues and other operating revenues, which is not stipulated in clause 1.7 of referred Authorization Term.

Based on the provisions of the Authorization Term, the interconnection services revenues should not be included in the calculation of the 2% charge for radiofrequency use right extension, the Company filed administrative and legal proceedings challenging these charged, based on ANATEL's position.

18.4) Guarantees

The Company and its subsidiaries provided guarantees for tax, civil and labor proceedings, as follows:

NOTES TO THE QUARTERLY FINANCIAL STATEMENTS

Six-month period ended June 30, 2016

(In thousands of Reais, unless otherwise stated)

	Consolidated					
		06/30/16			12/31/15	
	Property	Judicial		Property	Judicial	
	and	deposits and	Letters of	and	deposits and	Letters of
	equipment	garnishments	guarantee	equipment	garnishments	guarantee
Civil, labor						
and tax	196,386	6,049,679	2,555,751	163,802	5,753,463	2,750,864
Total	196,386	6,049,679	2,555,751	163,802	5,753,463	2,750,864

At June 30, 2016, in addition to the guarantees presented above, the Company and its subsidiaries had amounts under short-term investment frozen by courts (except for loan-related investments) in the consolidated amount of R\$56,251 (R\$71,059 at December 31, 2015).

19) DEFERRED REVENUES

	Company		Consolid	dated
	06/30/16	12/31/15	06/30/16	12/31/15
Services and goods (1)	350,519	466,943	350,519	466,943
Disposal of PP&E (2)	228,041	87,906	228,041	87,906
Activation revenue (3)	59,651	70,507	61,104	72,737
Customer loyalty program (4)	54,117	95,893	54,117	95,893
Government grants (5)	133,647	133,099	133,647	133,099
Donations of equipment (6)	8,135	8,281	8,135	8,281
Other revenues (7)	58,518	58,935	60,153	58,935
Total	892,628	921,564	895,716	923,794
Current	454,075	562,601	457,127	564,557
Non-current	438,553	358,963	438,589	359,237

Edgal Filling. TELLI ONIOA BNASIL S.A FORM 6-10
(1) This refers to the balances of revenues from recharging prepaid services and multi-element operations, which are recognized in income as services are provided to customers. It includes the amount of the agreement the Company entered into for industrial use of its mobile network by a different SMP operator in Regions I, II and III of the general authorizations plan (" PGA"), which is intended solely to the rendering of SMP services by the operator for its users.
(2) This refers to the net balances of the residual values from sale of non- strategic towers and rooftops, which will be transferred to income as the conditions for recognition are fulfilled. For the six-month period ended June 30, 2016, it includes the amount of R\$140,844 related to the sale of the Company owned towers to Towerco Latam Brasil Ltda, a subsidiary directly held by Telefónica (note 29).
(3) This refers to the deferred activation revenue (fixed) recognized in income over the estimated period in which a customer remains in the base.
(4) This refers to points earned under the Company's loyalty program, which enables customers to accumulate points by paying bills referring to use of services offered. The balance represents the Company's estimate of customers' exchanging points for goods and / or services in the future.
(5) This refers to government subsidy arising from funds obtained from BNDES credit lines to be used in the acquisition of domestic equipment and registered at BNDES (Finame), and applied in projects to expand network capacity. These amounts have been amortized over the useful life cycle of the equipment and subsidies arising from projects related to state taxes, which are being amortized over the contractual period.
(6) This refers to the balances of network equipment donated by suppliers, which are amortized over their useful life cycles.
(7) This Includes amount of the reimbursement process of unemployment costs of radio frequency sub-bands 2.500MHz to 2.690MHz due to the deactivation of the Multichannel Multipoint Distribution Service (MMDS).

NOTES TO THE QUARTERLY FINANCIAL STATEMENTS

Six-month period ended June 30, 2016

(In thousands of Reais, unless otherwise stated)

20) LOANS, FINANCING, DEBENTURES, FINANCIAL LEASE AND CONTINGENT CONSIDERATION

a) Loans, Financing, Financial Lease and Contingent Consideration

	Informa	tion as of 2016 Annual	June 30,		Company 06/30/16	,		12/31/15	
	Currency	interest rate	Maturity	Current	Non-current	Total	Current	Non-current	Tot
Local currency				1,050,924	2,687,204	3,738,128	1,619,342	1,651,714	3,271,05
Loans and financing - Financial Institutions (20.a.1) Financing –				762,000	2,013,059	2,775,059	473,807	1,034,754	1,508,56
BNDES FINEM - Contract 11.2.0814.1 Financing –	URTJLP (1)	TJLP+ 0 a 4.08%	7/15/2019	342,792	749,702	1,092,494	328,768	898,735	1,227,50
BNDES FINEM - Contract 08.2.1073.1 Financing – BNDES FINEM	R\$	IPCA + 2,95% + TR TJLP+ 2,05%	7/15/2016	33,908	-	33,908	-	-	
- Contract 08.2.1073.1 Financing –	URTJLP (1)	2,95%	7/15/2017	58,206	-	58,206	-	-	
BNDES FINEM - Contract 11.2.0963.1	URTJLP (1)	TJLP+ 0 a 3,38%	8/15/2020	181,596	566,531	748,127	-	-	

A free translation from Portuguese into English of Independent Auditor's Report on interim financial information prepared to the property of t

Financing – BNDES FINEM - Contract 11.2.0963.1 Financing –	R\$	5.00%	11/15/2019	14,695	35,268	49,963	-	-	
BNDES FINEM - Contract 14.2.1192.1 Financing –	URTJLP (1)	TJLP+ 0 a 3,12%	1/15/2023	4,652	261,237	265,889	-	-	
BNDES FINEM - Contract 14.2.1192.1 Financing – BNDES FINEM	R\$	4,00% a 6,00% Selic Acum.	1/15/2023	7,190	114,127	121,317	-	-	
- Contract 14.2.1192.1 Financing –	R\$	D-2 + 2,32% 2,5% a	1/15/2023	743	156,694	157,437	-	-	
BNDES PSI	R\$	5,5% TJLP+	1/15/2023	90,047	91,027	181,074	90,779	136,019	226,79
Financing – BNDES PSI	R\$	5,7% a 9,00% 7,06%	4/15/2016	-	-	-	221	-	22
Financing – BNE	3 R\$	a 10%	8/18/2022	28,171	38,473	66,644	54,039	-	54,03
Financing – Suppliers		109,8%							
(20.a.2)	R\$	CDI	10/22/2016	249,638	-	249,638	1,113,244	-	1,113,24
(20.a.2) Financial lease (20.a.3)	•	CDI IPCA e IGP-M	10/22/2016 8/31/2033	249,638 39,286	280,197	249,638 319,483		239,239	1,113,24 271,53
Financial	•	IPCA e		·	280,197 393,948	319,483			
Financial lease (20.a.3) Contingent Consideration	R\$	IPCA e IGP-M		·	393,948	319,483	32,291	239,239	271,53 377,72
Financial lease (20.a.3) Contingent Consideration (20.a.4) Foreign	R\$	IPCA e IGP-M		39,286	393,948	319,483 393,948	32,291	239,239 377,721 1,490,273	271,53 377,72 1,681,96
Financial lease (20.a.3) Contingent Consideration (20.a.4) Foreign Currency Loans and financing - Financial	R\$	IPCA e IGP-M		39,286	393,948 866,250	319,483 393,948	32,291 - 191,695	239,239 377,721	271,53 377,72 1,681,96

America

Total 1,521,326 3,553,454 5,074,780 1,811,037 3,141,987 4,953,02

					Consolidate	ed			
	Informat	tion as of 2016 Annual interest	June 30,		06/30/16			12/31/15	
	Currency	rate	Maturity	Current	Non-current	Total	Current	Non-current	: Tot
<u>Local</u> <u>currency</u>				1,050,924	2,687,204	3,738,128	2,030,372	2,964,236	4,994,60
Loans and financing - Financial Institutions (20.a.1)				762,000	2,013,059	2,775,059	765,601	2,325,920	3,091,52
BNDES FINEM - Contract 11.2.0814.1 Financing –	URTJLP (1)	TJLP+ 0 a 4.08%	7/15/2019	342,792	749,702	1,092,494	328,768	898,735	1,227,50
BNDES FINEM - Contract 08.2.1073.1 Financing – BNDES FINEM	R\$	IPCA + 2.95% + TR TJLP+ 2.05%	7/15/2016	33,908	-	33,908	30,722	-	30,72
- Contract 08.2.1073.1 Financing – BNDES FINEM	URTJLP (1)	2.05% a 2.95% TJLP+	7/15/2017	58,206	-	58,206	57,916	28,796	86,71
- Contract 11.2.0963.1 Financing – BNDES FINEM	URTJLP (1)	0 a 3.38%	8/15/2020	181,596	566,531	748,127	180,206	648,361	828,56
- Contract 11.2.0963.1 Financing – BNDES FINEM	R\$	5.00% TJLP+	11/15/2019	14,695	35,268	49,963	14,718	42,564	57,28
- Contract 14.2.1192.1 Financing – BNDES FINEM	URTJLP (1)	0 a 3.12% 4.00%	1/15/2023	4,652	261,237	265,889	4,112	262,383	266,49
- Contract 14.2.1192.1 Financing – BNDES FINEM	R\$ R\$	a 6.00% Selic Acum.	1/15/2023 1/15/2023	,	114,127 156,694			120,051 146,815	

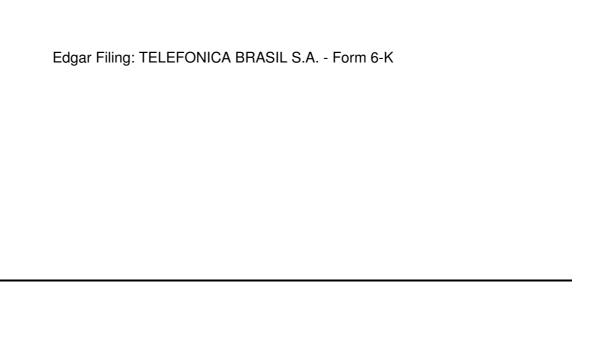
- Contract		D-2 +							
14.2.1192.1		2.32%							
Financing – BNDES PSI	R\$	2.5% a 5.5%		90,047	91,027	181,074	90,779	136,019	226,79
DINDES I SI	ΠΨ	TJLP+	1/13/2023	30,047	31,027	101,074	30,773	150,013	220,73
Financing –		5.7% a							
BNDES PSI	R\$	9.00%	4/15/2016	-	-	-	221	-	22
Financina DNI	D D¢	7.06%	0/10/0000	00 171	20 472	66 644	EC 020	40 106	00.11
Financing – BN	B R\$	a 10%	8/18/2022	28,171	38,473	66,644	56,938	42,196	99,13
Financing –									
Suppliers		109,8%							
(20.a.2)	R\$	CDI	10/22/2016	249,638	-	249,638	1,228,682	-	1,228,68
Financial	R\$	IPCA e							
lease (20.a.3)		IGP-M	8/31/2033	39,286	280,197	319,483	36,089	260,595	296,68
Contingent	R\$								
Consideration	ιψ								
(20.a.4)		Selic		-	393,948	393,948	-	377,721	377,72
<u>Foreign</u>									
<u>Currency</u>				470,402	866,250	1,336,652	191,695	1,490,273	1,681,96
Loans and financing -									
Financial									
Institutions									
(20.a.1)				470,402	866,250	1,336,652	191,695	1,490,273	1,681,96
Financing –		5014							
BNDES FINEM	LIMDNID	ECM							
Contract11.2.0814.1	UMBND (2)	(3) + 2.38%	7/15/2019	134,256	293,727	427,983	159,897	434,221	594,11
Resolution	(-)	2.0070	.,, 2010	,	200,727	.27,000	100,007	101,221	001,11
4131 -		2.05%							
Scotiabank e		e Libor							
Bank of		+							
America	US\$	2.00%	12/18/2017	336,146	572,523	908,669	31,798	1,056,052	1,087,85
T - 4 - 1				4 504 000	0 550 454	E 074 700	0.000.00	A AE A E O O	~ ~ ~ ~

(1) URTJLP - Long-Term Interest Rate Reference Unit used by BNDES as contractual currency for loans.

1,521,326 3,553,454 5,074,780 2,222,067 4,454,509 6,676,57

- (2) UMBND Monetary unit based on a basket of currencies used by BNDES as contractual currency for loans based on funding obtained in a foreign currency.
- (3) ECM rate announced by BNDES each quarter for currency-basket charges.

Total



Page. 41

A free translation from Portuguese into English of Independent Auditor's Report on interim financial information prepared to the property of the contract of t

Telefő	ìnica	Rrasi	IS A	

NOTES TO THE QUARTERLY FINANCIAL STATEMENTS

Six-month period ended June 30, 2016

(In thousands of *Reais*, unless otherwise stated)

20.a.1) Loans and Financing

Brazilian Development Bank ("BNDES")

BNDES - FINEM

• <u>Contract 11.2.0814.1:</u> On October 14, 2011, credit facilities were approved amounted of R\$3,031,110, adjusted to R\$2,152,098 in 2013, with rates of: (i) TJLP + 4.08% p.a.; and (ii) UMBND + 2.38% p.a., maturating in 8 years, with a grace period expiring on July 15, 2014. After a grace period, interest and amortization of principal will be paid in 60 consecutive monthly installments.

The total amount of these funds have been withdrawn by the Company and used in investments in expansion and improvement the current network, implementation of the infrastructure required for new technologies from 2011 to 2013, and construction of a data center in the city of Tamboré (SP) and social projects.

• Contract 08.2.1073.1: On December 12, 2008, credit facilities were approved amounted to R\$615,909, with rates of: (i) IPCA + 2.95 p.a. + TR, maturating in 8 years, with a grace period expiring on June 15, 2011. After a grace period, interest and amortization of principal will be paid in 6 consecutive monthly installments; e (ii) TJLP + 2.05 to 2.95 p.a., maturating in 9 years, with a grace period expiring on June 15, 2011. After a grace period, interest and amortization of principal will be paid in 72 consecutive monthly installments.

The whole of this credit line has been drawn and the resources allocated to investments in products and domestic production services. After authorization from BNDES, in June 21, 2010 was the partial early settlement of this contract. The values presented in this regard the partial settlement held on July 15, 2010 more contractual and regular amortization that began on July 15, 2011.

• Contract 11.2.0963.1: On November 9, 2011, credit facilities were approved in the amount of R\$1,184,107, with rates of: (i) TJLP + 0 to 3.38% p.a., maturating in 9 years, with a grace period expiring on August 15, 2014. After a grace period, interest and amortization of principal will be paid in 72 consecutive monthly installments; and (ii) 5.00% p.a., maturating in 8 years, with a grace period expiring on August 15, 2014. After a grace period, interest and amortization of principal will be paid in 63 consecutive monthly installments.

These funds were intended to complement the investment plan for the triennium 2011-2013, aimed at expanding the areas, modernization of telecommunications and internet services, and the launch of new services. The Company made withdrawals relating to this agreement and the remaining R\$45,490, was canceled on April 9, 2014.

• Contract 14.2.1192.1: On December 30, 2014, credit facilities were approved in the amount of R\$1,000,293, with rates of: (i) TJLP + 0 to 3.12% p.a., (ii) 4.00% p.a., (iii) Selic + 2.32% p.a.,; and (vi) 6.00% p.a., maturating in 8 years, with a grace period will expire on January 15, 2018. After a maturating in 7 years, with a grace period will expire on January 15, 2017. After a grace period, interest and amortization of principal will be paid in 60 consecutive monthly installments grace period, interest and amortization of principal will be paid in 60 consecutive monthly installments.

These funds are intended for the investment plan for the triennium 2014-2016, aimed at expanding the areas. During 2015, there were two drafts concerning this contract in the amount of R\$510,448.

Telefônica Brasil S. A.

NOTES TO THE QUARTERLY FINANCIAL STATEMENTS

Six-month period ended June 30, 2016

(In thousands of *Reais*, unless otherwise stated)

BNDES - PSI

- Between 3 December 2009 and August 17, 2010, credit facilities were approved in the amount of up to R\$319,927 (being released R\$ 184,489 and the remaining balance of R\$ 135,438 canceled), with rates of 4.5% and 5.5% p.a., maturating in 10 years, with a grace period expiring on February 15, 2012. After a grace period, interest and amortization of principal will be paid in 96 consecutive monthly installments.
- Between November 24, 2010 and March 31, 2011, credit facilities were approved in the amount of R\$29,066, with rates of (i) 5.5% p.a.; (ii) TJLP + 5.7% p.a.; and (iii) TJLP + 9.0% p.a., maturating in 5 years, with a grace period expiring on January 15, 2012. After a grace period, interest and amortization of principal will be paid in 48 consecutive monthly installments. On June 30, 2016, all lines had already been settled, and the last settlement occurred on April 15, 2016.
- On December 28, 2010, credit facilities were approved in the amount of R\$5,417, adjusted to R\$2,262, with a rate of 5.5% p.a., maturating in 10 years, with a grace period expiring on January 15, 2013. After a grace period, interest and amortization of principal will be paid in 96 consecutive monthly installments. The whole of this credit line have been drawn by the Company.
- On December 28, 2012, credit facilities were approved in the amount of R\$353,483, adjusted to R\$225,467, with rate of 2.5% p.a., maturating in 5 years, with a grace period expiring on January 15, 2015. After a grace period, interest and amortization of principal will be paid in 36 consecutive monthly installments. The whole of this credit line have been drawn by the Company
- On August 1, 2013, credit facilities were approved in the amount of R\$4,030, with a rate of 3.5% p.a., maturating in 5 years, with a grace period expiring on August 15, 2015. After a grace period, interest and amortization of principal will be paid in 36 consecutive monthly installments. The whole of this credit line have been drawn by the Company.

Some financing agreements with the BNDES described above, have lower interest rates than those prevailing on the market. These operations fall within the scope of IAS 20 / CPC 7 and thus the subsidies granted by BNDES were adjusted to present value deferred in accordance with the useful life of the financed assets, resulting in a balance until June 30, 2016 R\$40,499 (R\$47,346 at December 31, 2015), note 19.

Banco do Nordeste ("BNB")

• On January 29, 2007 and October 30, 2008, the Company obtained credit facilities in the amount of R\$247,240 and R\$389,000, respectively, at an annual interest rate of 10%, for 8 years of maturity, with payment of interest charges and payment of principal in 78 and 72 installments, after a 2-year grace period.

These credit facilities were fully withdrawn and the funds were used for investment projects to implement and expand cellular mobile network capacity in the Northeast. The first loan was settled on January 29, 2015.

The balance on this agreement at June 30, 2016 was R\$21,611 (R\$54,039 at December 31, 2015).

• On August 18, 2014, GVT obtained credit facilities amounting to R\$31,619 and R\$115,014 at annual interest rates of 7.06% and 8.24%, respectively, for a total term of 8 years, with payment of interest charges and payment of principal in 72 installments after the 2-year grace period expiring September 18, 2016. On April 17, 2015, the amount of R\$5,719 was drawn down on the first facility and R\$38,959 on the second.

These funds were used for investment projects and expansion in Brazil's Northeast region.

Telefônica Brasil S. A.

NOTES TO THE QUARTERLY FINANCIAL STATEMENTS

Six-month period ended June 30, 2016

(In thousands of *Reais*, unless otherwise stated)

The balance of this agreement at June 30, 2016 was R\$45,033 (R\$45,095 at December 31, 2015).

Resolution 4131

From November 10 to December 23, 2015, foreign currency (USD) loans were obtained based on the Central Bank of Brazil's Resolution 4131. The amount of US\$285 million was taken out from the financial institutions Scotiabank at annual interest rates of 2.05% and Libor and Bank of America at annual interest rates of 2,00% and maturity within up to two years. For each of these transactions, derivatives were taken out by the Company for hedge against currency exchange-rate risk associated with this debt and since these were effective hedges, the hedge accounting methodology was adopted. On June 30, 2016, therefore, risk covered by these derivatives was recognized in the balance at their fair value on that date.

20.a.2) Financing - Suppliers

Through bilateral agreements with suppliers, the Company obtained up to 365 days rescheduled payment terms at a cost based on the CDI fixed rate for the respective periods, at average net cost equivalent to 109.8% of the CDI rate.

20.a.3) Financial Lease

Financial lease agreements, through which the Company and its subsidiaries obtained the risks and benefits associated with ownership of the leased items, are capitalized on the lease inception date at the fair value of the asset leased or, if lower, at the present value of the minimum payments of lease agreement. If applicable, the initial direct costs incurred in the transaction are added to costs.

Agreements classified as financial lease agreements in the condition of lessee related to: (i) lease of towers and rooftops arising from sale and financial leaseback transactions; (ii) lease of Built to Suit ("BTS") sites to install antennas and other equipment and transmission facilities; (iii) lease of information technology equipment and; (iv) lease of infrastructure and transmission facilities associated with the power transmission network connecting cities in the North and Midwest regions of Brazil. The net book value of the assets has remained unchanged until sale thereof, and a liability recognized corresponding to the present value of mandatory minimum installments of the agreement.

The amounts recorded in property, plant and equipment are depreciated over the estimated useful lives of the assets or the lease term, whichever is shorter.

The balances of payables related to the abovementioned transactions include the following effects:

	Company		Consolidated	
	06/30/16	12/31/15	06/30/16	12/31/15
Nominal value payable	786,263	735,643	786,263	761,073
Unrealized financial expenses	(466,780)	(464,113)	(466,780)	(464,389)
Present value payable	319,483	271,530	319,483	296,684
Current	39,286	32,291	39,286	36,089
Non-current	280,197	239,239	280,197	260,595

The following table shows the aging list of financial lease payable at June 30, 2016:

Telefônica Brasil S. A.

NOTES TO THE QUARTERLY FINANCIAL STATEMENTS

Six-month period ended June 30, 2016

(In thousands of *Reais*, unless otherwise stated)

	Company		Consolidated		
	Nominal Present		Nominal	Present	
	value	value	value	value	
	payable	payable	payable	payable	
Up to 1 year	42,617	39,286	42,617	39,286	
From 1 to 5 years	168,549	119,074	168,549	119,074	
Over five years	575,097	161,123	575,097	161,123	
Total	786,263	319,483	786,263	319,483	

There are no unsecured residual amounts that lead to benefits to the lessor nor contingency payments recognized as income at June 30, 2016 and December 31, 2015.

20.a.4) Contingent consideration

As part of the Stock Purchase Agreement and Other Covenants signed by the Company to acquire all Vivendi's GVTPart shares, a contingent consideration was agreed in relation to the court deposit made by GVT for monthly installments of income and social contribution taxes on the amortization of goodwill arising from the corporate restructuring concluded by GVT in 2013. In September 2014, GVT filed to cancel the judicial appeal and return the amount deposited.

If GVT succeeds in obtaining (reimbursing, repaying, offsetting) this amount, it will be returned to Vivendi, provided there is a final and non-appealable judgment (res judicata). Reimbursement will be made within 15 years.

The amount calculated on the effective date of acquisition of control of GVTPart (Note 3) is R\$344,217, recorded as "Judicial deposits, non-current" in GVT. This amount is subject to monthly restatement by GVT and the Company at the SELIC rate.

20.b) Debentures

The following details are for currently effective debentures at June 30, 2016 and December 31, 2015.

		Inform		s of June 30 nounts		Company / Co	nsolidate	od 06/30/16	
Emission	Emission date	Maturity		Circulation		Remuneration a.a.	Current	Non-current	Total
4th issue – Series 3 (1) 1st issue – Minas Comunica	10/15/2009	10/15/20198	310,000	23,557	810,000	IPCA+4,00%	1,032	35,734	36,766
(2)	12/17/2007	7/5/2021	5,550	5,550	55,500	IPCA+0,50%	-	95,886	95,886
3rd issue (3) 4th issue	9/10/2012	9/10/20172	200,000	200,000	2,000,000	100% do CDI + 0,75% 100% do CDI	87,182	1,999,145	2,086,327
(4) Total	4/25/2013	4/25/20181	130,000	130,000	1,300,000	+ 0,68%	,	1,299,444 3,430,209	1,333,573 3,552,552

- (1) Issue 3 series, public, simple, not convertible into shares, all registered and book-entry unsecured. The 1st series (98,000 debentures) and 2nd grade (640,000 debentures) were redeemed and canceled on 14 November 2014 and 13 November 2015 respectively. In the process of renegotiation of the 3rd series, the Company repurchased 48,443 debentures partially, keeping them in treasury for subsequent cancellation. The proceeds were intended for full payment of the principal amount of the debt represented by the 6th issuance of promissory notes and to strengthen working capital.
- (2) Issue 3 series, public, simple, not convertible into shares, all registered and book-entry unsecured. Debentures subscribed by the State Secretariat for Economic Development of Minas Gerais under the Program Minas Communicates in order to meet with the SMP to 134 locations in the State.
- (3) Series Single, public, simple, not convertible into shares, all registered and book-entry unsecured debentures. The proceeds were intended for investments in 4G mobile telephony (specifically for the settlement of licenses acquired in 4G auction) and the maintaining liquidity and extension of other debts.

(4) Series Single, public, simple, not convertible into shares, all registered and book-entry unsecured. The proceeds were used for the repayment of debts, the Capex projects developed and liquidity enhancement.
Page. 45

NOTES TO THE QUARTERLY FINANCIAL STATEMENTS

Six-month period ended June 30, 2016

(In thousands of *Reais*, unless otherwise stated)

Transaction costs associated with items (3) and (4) described above, the amount on June 30, 2016 was R\$689 (R\$ 990 at December 31, 2015), was allocated as a reduction of liabilities as costs to be incurred and are recognized as financial expenses, according to the contractual terms of this issue

20.c) Payment Schedule

Non-current amounts of loans, financing, lease, debentures and contingent consideration on June 30, 2016 were broken down by maturity year as follows:

		Com	npany / Consolid		
	Loans and		Financial	Contingent	
<u>Year</u>	financing	Debentures	lease	Consideration	Total
2017	972,763	2,000,000	35,095	-	3,007,858
2018	826,502	1,354,261	32,877	-	2,213,640
2019	622,135	49,609	29,476	-	701,220
2020	237,771	13,875	21,626	-	273,272
2021 onwards	220,138	12,464	161,123	393,948	787,673
Total	2,879,309	3,430,209	280,197	393,948	6,983,663

20.d) Covenants

There are loans and financing from the BNDES (Note 20.a) and debentures (all described in Note 20.B) have specific provisions for penalty in case of breach of contract. The breach of contract provided for in the agreements made with the institutions listed above is characterized by non-compliance with covenants (calculated quarterly, semi-annually or annually), contractual clause failure, resulting in the early settlement of the contract.

On June 30, 2016 and December 31, 2015 all economic and financial indexes established in existing contracts have been achieved

20.e	Guarantees
20.0	Guarantees

At June 30, 2016, guarantees were provided for part of the Company's and GVT's loans and financing, as shown below:

NOTES TO THE QUARTERLY FINANCIAL STATEMENTS

Six-month period ended June 30, 2016

(In thousands of *Reais*, unless otherwise stated)

Creditor	Balances R\$1,092,494 (URTJLP)	 Guarantee Loan (2011): guarantee in receivables referring to 15% of the outstanding debt balance or four times the largest installment, whichever is higher.
	R\$427,983 (UMBND)	PSI (Pre) Loan: transfer of financed assets.
	R\$181,074 (PSI)	
BNDES		GVT loans (2008, 2011 and 2014): assignment of receivables corresponding to 20% of outstanding debt balance or 1 time the last installment of sub-credit facility "A" (UMIPCA) plus 5 times the last installment of each of the other sub-credit facility, whichever is
	R\$1,072,222 (URTJLP)	greater
	R\$157,437 (UMSELIC)	
	R\$33,908 (UMIPCA)	
	R\$121,317 (Pré)	
		Bank guarantee issued by Banco Bradesco in the amount equivalent to 100% of the outstanding financing debt balance.
	R\$21,611	• Setting up a liquidity fund represented by financial investments in the amount equivalent to three installments of amortization referenced to the average post-grace period installment. Balances were R\$30,939 and R\$29,010 at June 30, 2016 and December 31, 2015 respectively.
BNB		Bank guarantee provided by Banco Safra in an amount equivalent to 100% of the outstanding financing debt balance.

Edgar Filing:	TELEFONICA BRASIL S.A FORM 6-K
	Setting up a liquidity fund represented by financial investments in the amount equivalent to three installments of repayment referenced to the average post-grace period performance. Balances were R\$10,446 and R\$9,795 at June 30, 2016 and December 31, 2015, respectively.
R\$45,033	
20.f) <u>Changes</u>	
Changes in loans, financing, debentures	, financial lease and contingent consideration are as follows:
Page. 47	

NOTES TO THE QUARTERLY FINANCIAL STATEMENTS

Six-month period ended June 30, 2016

(In thousands of *Reais*, unless otherwise stated)

			Co	ompany		
	Loans and		Financial	Financing -	Contingent	
	financing	Debentures	lease	Suppliers	Consideration	
Balance at 12/31/14	3,402,253	4,166,663	230,344	-	-	7,79
Inflows	12,580	-	40,045	-	-	5
Government grants (Note 19)	(1,606)	-	-	-	-	(
Financial charges	135,451	254,802	18,881	-	7,692	41
Issue costs	-	248	-	-	-	
Monetary and foreign exchange restatement	149,197	-	-	-	-	14
Write-offs (payments)	(1,369,243)	(234,978)	(12,860)	-	-	(1,61
Business combination (Note 3)	-	-	-	-	344,217	34
Balance at 06/30/15	2,328,632	4,186,735	276,410	-	351,909	7,14
Inflows	1,102,630	-	9,585	1,113,267	-	2,22
Financial charges	49,075	274,210	2,129	18,911	25,812	37
Issue costs	-	247	-	-	-	
Monetary and foreign exchange restatement	138,476	-	-	-	-	13
Write-offs (payments)	(428, 284)	(916,478)	(16,594)	(18,934)	-	(1,38
Balance at 12/31/15	3,190,529	3,544,714	271,530	1,113,244	377,721	8,49
Inflows	-	-	2,675	172,933	-	17
Financial charges	196,549	239,993	37,892	16,744	16,227	50
Issue costs	-	247	-	-	-	
Monetary and foreign exchange restatement	(289,009)	-	-	-	-	(28
Write-offs (payments)	(519,024)	(232,402)	(14,689)	(1,053,283)	-	(1,81
Merger (note 1c)	1,532,666	-	22,075	-	-	1,55
Balance at 06/30/16	4,111,711	3,552,552	319,483	249,638	393,948	8,62

		Consolidated						
	Loans and		Financial	Financing -	Contingent			
	financing	Debentures	lease	Suppliers	Consideration			
Balance at 12.31.14	3,402,253	4,166,663	230,344	-	-	7,79		
Inflows	12,580	-	40,045	-	-	5		
Government grants (Note 19)	(1,606)	-	=	-	-	(
Financial charges	167,183	254,802	18,881	1,019	7,692	44		
Issue costs	-	248	=	-	-			
Monetary and foreign exchange restatement	343,859	-	=	-	-	34		
Write-offs (payments)	(4,262,842)	(234,978)	(12,860)	-	-	(4,51)		

Business combination (Note 3)	6,887,448	-	-	169,581	344,217 7,40
Balance at 06/30/15	6,548,875	4,186,735	276,410	170,600	351,909 11,53
Inflows	1,272,630	-	34,739	1,132,357	- 2,43
Financial charges	141,067	274,210	2,129	28,224	25,812 47
Issue costs	-	247	-	-	-
Monetary and foreign exchange restatement	817,520	-	-	-	- 81
Write-offs (payments)	(4,006,603)	(916,478)	(16,594)	(102,499)	- (5,04
Balance at 12.31.15	4,773,489	3,544,714	296,684	1,228,682	377,721 10,22
Inflows	-	-	2,675	172,933	- 17
Financial charges	236,176	239,993	38,653	16,849	16,227 54
Issue costs	-	247	-	-	-
Monetary and foreign exchange restatement	(289,009)	-	-	-	- (28
Write-offs (payments)	(608,945)	(232,402)	(18,529)	(1,168,826)	- (2,02
Balance at 06/30/16	4,111,711	3,552,552	319,483	249,638	393,948 8,62

NOTES TO THE QUARTERLY FINANCIAL STATEMENTS

Six-month period ended June 30, 2016

(In thousands of *Reais*, unless otherwise stated)

21) OTHER LIABILITIES

	Company		Cons	solidated
	06/30/16	12/31/15	06/30/16	12/31/15
Authorization licenses (1)	1,025,720	952,651	1,025,720	952,651
Grouping of split shares (2)	32,088	32,252	32,088	32,252
Liabilities with related parties (Note 29)	186,887	181,337	128,923	121,986
Payment for license renewal (3)	174,496	151,496	174,496	151,496
Third-party withholdings (4)	136,026	173,154	140,946	196,626
Amounts to be refunded to subscribers	144,414	110,205	146,555	113,354
Exchange of fiber optics and PPDUR (5)	12,598	-	12,598	18,560
Other liabilities	83,701	67,625	113,554	89,654
Total	1,795,930	1,668,720	1,774,880	1,676,579
Current	1,523,190	1,006,901	1,515,517	1,010,657
Non-current	272,740	661,819	259,363	665,922

- (1) This refers to the Company's share of responsibility under the contract signed with ANATEL, whereby the operators winning this auction set up EAD, the company responsible for isonomic operation of all TV channel and RTV redistribution procedures and for solving problems arising from interference in radio communication systems.
- (2) This refers to the loan made to holders of the remaining stock (common and preferred) resulting from reverse split and fractioning of the shares of the Company and the merged companies.
- (3) This refers to the cost of renewing STFC and SMP licenses.
- (4) This refers to payroll withholdings and taxes withheld from pay-outs of interest on equity and on provision of services.
- (5) <u>Fiber optic exchange:</u> refers to fiber optic cable installed in Brazil's South region. The original amount was recorded in Property, Plant and Equipment. This liability is to be met by providing services in the 17-year contractual period as of 2002 and is not subject to interest charges on the remaining balance. The total balance payable at June 30, 2016 was R\$6,367 (R\$7,717 at December 31, 2015).

<u>Public Price for Radio Frequency Right of Use (PPDUR):</u> Under the telecommunications legislation, the price paid for a Mirror License included the right to use any frequencies required to meet the 20-year expansion targets at no additional cost. However, ANATEL's bidding procedure for Region II Mirror Companies established that if the price paid by the winner was below the price for using frequencies, the difference should be paid by the winner. In November 2014, after legal discussions between GVT and ANATEL, a back-tax agreement or REFIS was granted and deferred with a discount of R\$16,217 for a final outstanding balance to pay of R\$18,530, of which 15% (R\$2,780) was paid and the remainder agreed to be paid in 30 installments. The balance payable at June 30, 2016 totaled R\$6,231 (R\$10,843 at December 31, 2015).

22) EQUITY

a) Capital

Company's capital at June 30, 2016 and December 31, 2015 was R\$63,571,416. Subscribed and paid-in capital was represented by non-par value shares as follows:

At 06/30/16

At 12/31/15

NOTES TO THE QUARTERLY FINANCIAL STATEMENTS

Six-month period ended June 30, 2016

(In thousands of *Reais*, unless otherwise stated)

	Common Shares		Preferred S	Shares	Grand Total		
<u>Shareholders</u>	Number	%	Number	%	Number	includi treası shaı	
Controlling Group	540,033,264	94.47%	704,207,855	62.91%	1,244,241,119	73.58	
Telefónica Internacional S.A.	46,746,635					24.09	
Telefónica S.A.	198,207,608				503,329,803	29.70	
SP Telecomunicações Participações Ltda	294,158,155	51.46%	38,537,435	3.44%	332,695,590	19.67	
Telefónica Chile S.A.	920,866		15,647	0.00%	936,513	0.0	
Non-controlling shareholders	29,320,789	5.13%	415,132,117	37.09%	444,452,906	26.28	
Other shareholders	29,320,789	5.13%	415,132,117	37.09%	444,452,906	26.28	
Total outstanding shares	569,354,053	99.60%	1,119,339,972	100.00%	1,688,694,025	99.80	
Treasury Shares	2,290,164	0.40%	734	0.00%	2,290,898	0.14	
Total shares	571,644,217	100.00%	1,119,340,706	100.00%	1,690,984,923	100.00	
Book value per outstanding share:							

R\$ 40.

R\$ 40.

According to its bylaws, the Company is authorized to increase its share capital up to 1,850,000,000 (one billion, eight hundred fifty million) shares. The Board of Directors is the competent body to decide on any increase and consequent issue of new shares within the authorized capital limit.

Nevertheless, under the Brazilian Corporation Law (Law 6404/76, Article 166, IV) - establishes that capital may be increased by a resolution voted at a Special Shareholders' Meeting convened to decide on amendments to the bylaws, if authorization for the capital increase limit has expired.

Capital increases do not necessarily observe the proportion between the number of shares of each class to be maintained, however the number of non-voting or restricted-voting preferred shares must not exceed 2/3 of total shares issued.

Preferred shares are non-voting, except for the cases set forth in Articles 9 and 10 of the bylaws, but have priority in the event of reimbursement of capital, without premium, and are entitled to dividends 10% higher than those paid on common shares, as per article 7 of the Company's bylaws and item II, paragraph 1, article 17 of Law No. 6404/76.

Preferred shares are also entitled to full voting rights if the Company fails to pay the minimum dividend to which they are entitled for three consecutive fiscal years and this right will be kept until payment of this dividend.

b) Premium on acquisition of equity interest

Under the accounting practices adopted in Brazil previously to the adoption of the IFRS/CPC, goodwill was recorded when shares were acquired at higher value than their carrying amount, the premium generated by the difference between the carrying amount value of shares acquired and their fair value. As of the adoption of IAS 27R (IFRS 10 since 2013)/ CPCs 35 and 36, the effects of all acquisitions of shares from non-controlling shareholders have been recorded in equity if the controlling shareholding remains unaltered. Therefore these transactions no longer generate goodwill or income and previous goodwill premiums on acquisitions by non-controlling shareholders were debited from the Company's equity.

The balance of this item was R\$75,388 at June 30, 2016 and December 31, 2015.

_			• ^					•	_	-
16	١Iد	Δ1	in	n	ıra	ĸ	rasi	11	<u>~</u>	Λ
16	7 II	C I	v		ıva	_	ıası		J.	М.

NOTES TO THE QUARTERLY FINANCIAL STATEMENTS

Six-month period ended June 30, 2016

(In thousands of *Reais*, unless otherwise stated)

- c) Capital Reserves
- c.1) Other Capital Reserves

This item includes the amount of R\$63,074 in tax benefit arising from the absorption of Telefônica Data do Brasil Ltda., which will be capitalized in favor of the controlling shareholder once the tax credit has been recognized in accordance with CVM Instruction 319/99.

It also includes the amount of R\$1,372,683 referring to the amount by which the issue or capital increase amount exceeds that of the basic value of the shares on the issue date, and direct costs (net of taxes) related to capital increases in the fiscal year 2015.

The balance of this item was R\$1,435,757 at June 30, 2016 and December 31, 2015.

c.2) Treasury stock

The Company's shares held in treasury arising from the acquisition and merger of GVTPart. shares that ended on June 30, 2015. Those holders of the Company's common and preferred shares who have expressed their disagreement with the acquisition of GVTPart. (Note 3) and absorption of GVTPart. stock by the Company for consequent conversion of GVTPart. to a wholly owned subsidiary of the Company, have the right to withdraw from the Company and be reimbursed for the amount of the shares held by them on September 19, 2014 (including).

As a result of the Operation above, the Company paid R\$87,805 to the shareholders who exercised their right to dissent, including those who requested the preparation of a special balance sheet, representing

2,290,989 shares, of which 2,290,164 common and 734 shares preferred.

The balance of this item was R\$87,805 at June 30, 2016 and December 31, 2015.

d) Income Reserves

d.1) Legal reserve

This reserve is set up by allocation of 5% of the year's net income within a maximum of 20% of paid-up capital. The legal reserve may only be used to increase capital and offset accumulated losses.

The balance of this item was R\$1,703,643 at June 30, 2016 and December 31, 2015.

d.2) Special Reserve for Expansion and Modernization

In accordance with Article 196 of Law 6404/76, based on the capital budget to be submitted and approved of the General Meeting of Shareholders on April 28, 2016, the Company established a special reserve of R\$700,000 for expansion and modernization, which will be used to partly fund capital expenditure for the 2016 financial year.

The balance of this item at June 30, 2016 and December 31, 2015 was R\$700,000.

d.3) Tax Incentives Reserve

In relation to ICMS tax paid in the states of Minas Gerais and Espírito Santo, the Company holds tax benefits in the form of credits granted by the competent bodies against investments it made to install supporting equipment for SMP services, which is fully functioning and operating in accordance with current regulations, thus ensuring that the localities listed in the procurement notice will be included in the SMP coverage area.

The portion of these tax benefits was excluded from calculations of dividends and may be used only in cases of capital increase or absorption of losses.

The balance of this item was R\$11,810 at June 30, 2016 (R\$6,928 at December 31, 2015).

NOTES TO THE QUARTERLY FINANCIAL STATEMENTS

Six-month period ended June 30, 2016

(In thousands of *Reais*, unless otherwise stated)

- e) Dividend and interest on equity
- e.1) Additional dividends proposed the 2015 exercise

On April 28, 2016, the Annual General Meeting ("AGO") of the Company approved the allocation of additional dividends proposed the 2015 financial year not yet distributed in the amount of R\$1,287,223, equivalent to R\$0.71487468232 and R\$0.78636215055 for common and preferred shares, respectively, to the holders of common and preferred shares that were registered in the Company's records by the end of the AGM day. The amount will be paid by the end of 2016 year on a date to be set by the Board.

The balance of this item was R\$1,287,223 at December 31, 2015.

e.2) Interim payments of interest on equity

At meetings held the Board of Directors approved declarations of interest on shareholders' equity, which will be imputed to the minimum mandatory dividend for 2016, as per Article 27, sole paragraph of the Company's bylaws, as follows:

	Dates			oss Amour	nt		Net Value		Amount (oer Share 1)
Approval	Credit	Beginning of Payment		Preferred	Total	Common	Preferred	Total	Common	Preferre
2/19/2016	2/29/2016	Until 12/31/17	63,239	136,761	200,000	53,753	116,247	170,000	0.094411	0.10385

2/19/2016 2/29/2016 Until 12/31/17 63,239 136,761 200,000 53,753 116,247 170,000 0.094411 0.10385 3/18/2016 3/31/2016 Until 12/31/17 106,559 230,441 337,000 90,575 195,875 286,450 0.159083 0.17495

4/18/2016 4/29/2016 Until 12/31/17 69,563 150,437 220,000 59,129 127,871 187,000 0.103853 0.11423 6/17/2016 6/30/2016 Until 12/31/17 50,908 110,092 161,000 43,272 93,578 136,850 0.076001 0.08360 **Total** 290,269 627,731 918,000 246,729 533,571 780,300 (1) Amounts calculated and shown net of income tax withheld at source (IRRF). e.3) Unclaimed dividends and interest on equity According to Article No. 287, subparagraph II, item "a" of Law 6404 of December 15, 1976, ant dividends and interest on equity unclaimed by shareholders shall expire in three years as of from the date of initial payment. The Company reverts prescribed dividends and interest to equity at the time of their expiration. In the six months ended June 30, 2016, the Company reverted expired dividends in the amount of R\$66,060. f) Other Comprehensive Income <u>Financial instruments available for sale:</u> refers to changes in fair value of financial assets available for sale. <u>Derivative transactions:</u> refer to the effective part of cash flow hedges until balance sheet date. <u>Currency translation difference from foreign investments:</u> This refers to currency translation differences arising from the translation the financial statements of Aliança (jointly-controlled subsidiary). Changes in Other Comprehensive Income, net of taxes, are as follows:

NOTES TO THE QUARTERLY FINANCIAL STATEMENTS

Six-month period ended June 30, 2016

(In thousands of *Reais*, unless otherwise stated)

	Financial instruments available for sale	Derivative transactions	Consolidated Currency translation adjustment - foreign investments	Other comprehensive income	Total
Balances at 12/31/14	(7,702)	227,821	12,346	-	232,465
Exchange variation	-		5,210	-	5,210
Gains from futures	-	154,953	-	-	154,953
contracts		,			,
Reclassification of gains	-	(377,373)	-	-	(377,373)
from Cash Flow Hedge					
for goodwill					
Losses on financial	(517)	-	-	(695)	(1,212)
assets available for sale					
Balances at 06/30/15	(8,219)	5,401	17,556	(695)	14,043
Exchange variation	-	-	16,469	-	16,469
Losses from futures	-	(5,022)	-	-	(5,022)
contracts	(7.47)			205	(22)
Gains (losses) on	(717)	-	-	695	(22)
financial assets available					
for sale Balances at 12/31/15	(8,936)	379	34,025		25,468
Exchange variation	(0,930)	3/9	(14,522)	_	(14,522)
Losses from futures	_	(11,403)	(14,522)	_	(14,322)
contracts	-	(11,403)	-	-	(11,403)
Losses on financial	(114)	_	_	_	(114)
assets available for sale	(117)				(117)
Balances at 06/30/16	(9,050)	(11,024)	19,503	-	(571)

g) Company Share Repurchase Program

In a meeting held on December 9, 2015, in accordance with article 17, item XV, of the bylaws, the Company's Board of Directors approved the repurchase of its common and preferred shares as per CVM

Instruction No. 567, of September 17, 2015 for the acquisition of common and preferred shares for subsequent cancellation, disposal or to be held in treasury with no capital decrease.

At June 30, 2016, the Company had not acquired any shares under its repurchasing program to be held in treasury, subsequent sale and/or cancellation.

23) NET OPERATING INCOME

	Company						
	Three-month p	periods ended	Six-month periods ended				
	06.30.16	06.30.15	06.30.16	06.30.15			
Gross operating revenue	15,373,234	12,778,716	28,046,982	25,543,813			
Telecommunications services (1)	14,589,133	11,839,213	26,497,196	23,739,730			
Sale of goods and devices	784,101	939,503	1,549,786	1,804,083			
Deductions from gross operating revenue	(5,460,593)	(4,363,840)	(9,776,228)	(8,707,656)			
Telecommunications services	(4,986,191)	(3,807,934)	(8,838,052)	(7,626,255)			
Taxes	(3,616,190)	(3,011,242)	(6,741,724)	(6,012,862)			
Discounts granted	(1,370,001)	(796,692)	(2,096,328)	(1,613,393)			
Sale of goods and devices	(474,402)	(555,906)	(938,176)	(1,081,401)			
Taxes	(140,958)	(138,123)	(279,093)	(264,402)			
Discounts granted and return of goods	(333,444)	(417,783)	(659,083)	(816,999)			
Net operating revenue	9,912,641	8,414,876	18,270,754	16,836,157			

NOTES TO THE QUARTERLY FINANCIAL STATEMENTS

Six-month period ended June 30, 2016

(In thousands of *Reais*, unless otherwise stated)

	Consolidated					
	Three-month p	periods ended	Six-month pe	riods ended		
	06.30.16	06.30.15	06.30.16	06.30.15		
Gross operating revenue	16,036,408	15,185,920	32,035,053	28,621,851		
Telecommunications services (1)	15,207,458	14,182,864	30,404,858	26,697,566		
Sale of goods and devices	828,950	1,003,056	1,630,195	1,924,285		
Deductions from gross operating revenue	(5,526,359)	(5,223,795)	(11,093,608)	(9,676,648)		
Telecommunications services	(5,048,229)	(4,660,491)	(10,148,955)	(8,582,412)		
Taxes	(3,678,290)	(3,389,976)	(7,374,285)	(6,493,846)		
Discounts granted	(1,369,939)	(1,270,515)	(2,774,670)	(2,088,566)		
Sale of goods and devices	(478,130)	(563,304)	(944,653)	(1,094,236)		
Taxes	(144,686)	(145,521)	(285,570)	(277,237)		
Discounts granted and return of goods	(333,444)	(417,783)	(659,083)	(816,999)		
Net operating revenue	10,510,049	9,962,125	20,941,445	18,945,203		

⁽¹⁾ The amounts for infrastructure swap agreements under the agent-principal concept (CPC 30 and IAS 18), which were not being disclosed as costs and revenues, were R\$163,854 and R\$91,555 for the quarters ended June 30, 2016 and 2015 respectively (Note 24). These amounts include telephone services, use of network and interconnection, data and added-value services, pay-tv and other services.

No one customer accounted for more than 10% of gross operating revenues in the quarters ended June 30, 2016 and 2015.

All amounts included in net income are included in income tax and social contribution tax bases.

24) OPERATING COSTS AND EXPENSES

Company Three-month periods ended

				nree-month	pendas enae			
		06	.30.16			06	.30.15	
	Cost of		General and		Cost of		General and	
	sales and	Selling	administrative		sales and	Selling	administrative	
	services	expenses	expenses	Total	services	expenses	expenses	
Personnel	(260,587)	(535,083)	(194,371)	(990,041)	(122,887)	(403,959)	(93,843)	(
Third-party								Ì
services	(1,234,947)	(1,528,849)	(282,430)	(3,046,226)	(966,698)	(1,488,222)	(218,110)	(2,
Interconnection	•	,	•	,	,	,	,	,
and network								
use	(446,048)	_	-	(446,048)	(614,547)	-	-	(
Advertising	, , ,			, , ,	, , ,			`
and publicity	-	(290,610)	_	(290,610)	-	(258,836)	-	(:
Rent,		(===,==)		(===,===)		(===,===)		(
insurance,								
condominium								
and connection	1							
means (1)	(582,074)	(29,020)	(54,765)	(665,859)	(442,801)	(33,208)	(45,100)	(
Taxes, charges	• •	(20,020)	(01,700)	(000,000)	(112,001)	(00,200)	(10,100)	(
and	,							
contributions	(474,483)	(1,556)	(17,924)	(493,963)	(437,187)	(1,144)	(10,830)	(4
Estimated	(17 1, 100)	(1,000)	(17,021)	(100,000)	(107,107)	(, , , , , ,	(10,000)	(
impairment								
losses on								
accounts								
receivable	_	(300,963)	_	(300,963)	_	(238,883)	_	ľ
Depreciation		(000,000)		(000,000)		(200,000)		(4
and								
amortization								
(2)	(1,475,397)	(360,586)	(111,161)	(1 947 144)	(1,093,290)	(234,409)	(84,201)	(1,4
Cost of goods	(1,475,557)	(500,500)	(111,101)	(1,547,144)	(1,033,230)	(204,400)	(04,201)	(',
sold	(505,068)	_	_	(505,068)	(596,130)	_	_	(
Materials and	(505,000)			(303,000)	(550,150)			(1
other operating								
costs and								
	(28,546)	(46 140)	(10.577)	(94,272)	(30,355)	(29 217)	(A 600)	
expenses Total	, ,	(46,149)	(19,577)	, , ,	, ,	(28,317)	(4,608)	77
i Olai	(3,007,130)	(3,092,816)	(680,228)	(0,700,194)	(4,303,895)	(2,000,978)	(456,692)	(7,

	Six-month periods ended							
	06.30.16					06	3.30.15	
	Cost of	Cost of General and			Cost of		General and	1
	sales and	Selling	administrative		sales and	Selling	administrative	•
	services	expenses	expenses	Total	services	expenses	expenses	
Personnel Third-party	(395,002)	(958,434)	(305,903)	(1,659,339)	(239,855)	(821,211)	(193,595)	(1,

Company

(564,918) (5,714,095) (1,889,301) (2,924,618)

(412,730) (5,

A free translation from Portuguese into English of Independent Auditor's Report on interim financial information pre

services

(2,210,812) (2,938,365)

Edgar Filing: TELEFONICA BRASIL S.A. - Form 6-K

Interconnection and network use Advertising	(976,514)	-	-	(976,514)	(1,308,567)	-	-	(1,
and publicity Rent, insurance, condominium	-	(459,554)	-	(459,554)	-	(461,902)	-	(-
and connection means (1) Taxes, charges and	(1,053,846)	(69,413)	(92,140)	(1,215,399)	(875,415)	(69,490)	(89,219)	(1,
contributions Estimated impairment losses on accounts	(892,887)	(2,691)	(31,731)	(927,309)	(904,741)	(2,072)	(7,467)	(!
receivable Depreciation and amortization	-	(577,628)	-	(577,628)	-	(543,545)	-	(
(2) Cost of goods	(2,596,780)	(588,970)	(203,842)	(3,389,592)	(2,179,125)	(462,026)	(169,747)	(2,
sold Materials and other operating costs and	(999,666)	-	-	(999,666)	(1,146,086)	-	-	(1,
expenses	(38,894)	(80,121)	(20,345)	(139,360)	, ,	, ,	(4,975)	•
Total	(9,164,401)	(5,675,176)	(1,218,879)	(16,058,456)	(8,592,857)	(5,369,141)	(877,733)	(14.

NOTES TO THE QUARTERLY FINANCIAL STATEMENTS

Six-month period ended June 30, 2016

(In thousands of Reais, unless otherwise stated)

	Consolidated Three-month periods ended							
	06.30.16 06.30.1							
	Cost of		General and		Cost of		General and	
	sales and		administrative		sales and	Selling	administrative	
	services	expenses	expenses	Total	services	_	expenses	
Personnel	(271,761)	(542,089)	(198,312)	(1,012,162)	(187,811)	(460,687)	(124,554)	
Third-party	, , ,	, , ,	(, , ,	(, , , , ,	, , ,	, , ,	(, , ,	
services	(1,464,710)	(1,517,469)	(294,542)	(3,276,721)	(1,312,079)	(1,563,870)	(251,060)	(3
Interconnection	,	,	, ,	,	,	,	,	`
and network								
use	(451,247)	-	-	(451,247)	(634,112)	-	-	
Advertising	,			,	,			
and publicity	-	(290,610)	-	(290,610)	-	(296, 196)	-	
Rent,		,		•		,		
insurance,								
condominium								
and connection								
means (1)	(584,769)	(29,243)	(54,970)	(668,982)	(498,653)	(36,498)	(45,734)	
Taxes, charges								
and								
contributions	(478,897)	(1,556)	(20,386)	(500,839)	(460,611)	(1,540)	(10,872)	
Estimated								
impairment								
losses on								
accounts								
receivable	-	(317,043)	-	(317,043)	-	(284,797)	-	
Depreciation								
and								
amortization								
(2)	(1,481,798)	(360,597)	(110,956)	(1,953,351)	(1,306,365)	(295,611)	(92,886)	(
Cost of goods								
sold	(533,602)	-	-	(533,602)	(634,441)	-	-	
Materials and								
other operating								
costs and								
expenses	(33,477)	(46,529)	(20,201)	(100,207)	(34,376)	(34,392)	(6,328)	

Total (5,300,261) (3,105,136) (699,367) (9,104,764) (5,068,448) (2,973,591) (531,434) (8

				Consol Six-month pe					
		06.	30.16	-		06	06.30.15		
	Cost of		General and		Cost of		General and		
	sales and	_	administrative		sales and	U	administrative		
	services	expenses	expenses	Total	services		expenses		
Personnel	(554,031)	(1,043,661)	(334,935)	(1,932,627)	(310,033)	(878,933)	(224,719)	(1	
Third-party	(0.000.040)	(2.042.050)	(010 417)	(0.550.440)	(0.404.404)	(2.005.000)	(450.044)	/ -	
services	,	(3,019,056)	(616,417)	(6,556,119)	(2,431,164)	(3,005,962)	(453,311)	(5	
Interconnection	1								
and network	(1.007.609)			(1 007 600)	(1 220 E22)			/ 1	
use Advertising	(1,007,628)	-	-	(1,007,020)	(1,329,522)	-	-	(1	
and publicity	_	(511,316)	_	(511,316)	_	(499,262)	_		
Rent,		(011,010)		(011,010)		(100,202)			
insurance,									
condominium									
and connection	1								
means (1)	(1,155,610)	(78,883)	(92,911)	(1,327,404)	(932,811)	(72,780)	(89,849)	(1	
Taxes, charges	,	,	,	,	,	,	, ,	`	
and									
contributions	(934,111)	(3,924)	(36,379)	(974,414)	(933,265)	(2,468)	(8,196)		
Estimated									
impairment									
losses on									
accounts		(((
receivable	-	(661,433)	-	(661,433)	-	(609,212)	-		
Depreciation									
and									
amortization	(2.077.926)	(695 000)	(202 790)	(2.066.606)	(2.200.270)	(500 000)	(170 404)	(9	
(2) Cost of goods	(2,977,826)	(685,000)	(203,780)	(3,000,000)	(2,398,278)	(523,228)	(178,484)	(3	
sold	(1,051,568)	_	_	(1.051.568)	(1,215,233)	_	_	(1	
Materials and	(1,001,000)			(1,001,000)	(1,213,233)			('	
other operating									
costs and									
expenses	(55,483)	(87,392)	(30,032)	(172,907)	(54,982)	(90,392)	(6,695)		
Total	(10,656,903)	, , ,	(, ,	(18,062,022)	, ,	, ,	(961,254)	(16	

⁽¹⁾ The amounts for infrastructure swap agreements under the agent-principal concept (CPC 30 and IAS 18), which were not being disclosed as costs and revenues, were R\$163,854 and R\$91,555 for the quarters ended June 30, 2016 and 2015 respectively (Note 23).

⁽²⁾ The 2016 amount includes R\$5,774 related to PIS and COFINS non-cumulative.

25) OTHER OPERATING INCOME (EXPENSES), NET

	Three-month periods ended		Six-month periods ended	
	06.30.16	06.30.15	06.30.16	06.30.15
Recovered expenses and fines	110,861	110,336	239,266	196,097
Provisions for labor, tax and civil				
contingencies	(247,782)	(230,478)	(484,150)	(445,953)
Net gain (loss) on asset disposal/loss (1)	(14,289)	6,587	465,647	(6,353)
Other income (expenses) (2)	(7,307)	(11,950)	17,024	(14,476)
Total	(158,517)	(125,505)	237,787	(270,685)
Other operating income	89,265	130,938	721,937	243,712
Other operating expenses	(247,782)	(256,443)	(484,150)	(514,397)
Total	(158,517)	(125,505)	237,787	(270,685)

NOTES TO THE QUARTERLY FINANCIAL STATEMENTS

Six-month period ended June 30, 2016

(In thousands of *Reais*, unless otherwise stated)

	Consolidated					
	Three-month p	eriods ended	Six-month periods ended			
	06.30.16	06.30.15	06.30.16	06.30.15		
Recovered expenses and fines	111,190	123,015	259,853	209,134		
Provisions for labor, tax and civil						
contingencies	(248,748)	(251,885)	(511,950)	(467,361)		
Net gain (loss) on asset disposal/loss (1)	(13,831)	4,601	471,271	(7,370)		
Other income (expenses) (2)	(6,886)	(10,215)	23,646	(13,025)		
Total	(158,275)	(134,484)	242,820	(278,622)		
Other operating income	90,473	146,631	754,770	260,457		
Other operating expenses	(248,748)	(281,115)	(511,950)	(539,079)		
Total	(158,275)	(134,484)	242,820	(278,622)		

(1) The amount shown for the 1st quarter of 2016 includes R\$476,371 (net of residual values) from the Company's sale of 1,655 of transmission towers to Towerco Latam Brasil Ltda (Note 29). After the sale of these assets, a lease agreement for part of the towers sold was executed, thus ensuing continued transmission of data for mobile services.

The transaction was recognized as sale and leaseback as per IAS 17. Management analyzed each asset leased back and classified them as operating or financial lease according to IAS 17 qualitative and quantitative criteria.

Risks and benefits relating to these towers have been transferred to their purchasers, excepting for several towers for which transfer of risks and benefits was not possible. For these items, the amount was recognized as deferred revenue (Note 19).

(2) In the same transaction described in item (1), the Company transfers assignments of current lease agreements of sites and sold sharing agreements (customer portfolio) for R\$40,899 (Note 29).

26) FINANCIAL INCOME (EXPENSES)

		Cor	mpany	
	Three-month	periods ended	Six-month	periods ended
	06.30.16	06.30.15	06.30.16	06.30.15
Financial Income				
Income from financial investments	143,255	259,894	257,414	352,239
Interest income (customers, taxes and				
other)	17,648	15,377	35,007	34,854
Gain on derivative transactions	273,505	1,109,136	618,697	1,486,440
Foreign exchange variations on loans				
and financing	203,383	66,052	403,915	66,648
Other revenues from foreign exchange				
variation and monetary restatements	60,739	97,181	124,020	198,880
Other financial revenues	579	20,579	7,657	42,732
Total	699,109	1,568,219	1,446,710	2,181,793
Einanaial aynanaa				
Financial expenses				
Loan, financing, debenture and	(OEO OEC)	(202.021)	(EO7 40E)	(416,906)
financial lease charges	(253,956)	(202,931)	(507,405)	(416,826)
Foreign exchange loss on loans and	(54.610)	(40.064)	(114,006)	(015 045)
financing Loss on derivative transactions	(54,619) (468,319)	(42,864)	(114,906)	(215,845)
	(466,319)	(975,786)	(921,442)	(1,195,390)
Interest expense (financial institutions, provisions, trade accounts payable,				
taxes and other)	(54,951)	(56,945)	(164,214)	(97,114)
Other expenses with foreign exchange	(34,931)	(30,943)	(104,214)	(37,114)
variation and monetary restatements	(152,880)	(151,580)	(296,546)	(302,740)
IOF, Pis, Cofins and other financial	(132,000)	(131,300)	(230,340)	(302,740)
expenses	(42,643)	(82,708)	(66,903)	(146,429)
Total	(1,027,368)	(1,512,814)	(2,071,416)	(2,374,344)
	(-, ,)	(. , , ,	(=,0,0)	(=,0::,0::)

Telefônica Brasil S. A.

NOTES TO THE QUARTERLY FINANCIAL STATEMENTS

Six-month period ended June 30, 2016

(In thousands of *Reais*, unless otherwise stated)

		Consol	idated	
	Three-month	periods ended	Six-month pe	eriods ended
	06.30.16	06.30.15	06.30.16	06.30.15
Financial Income				
Income from financial investments	157,745	290,531	297,630	408,122
Interest income (customers, taxes and	10 711	10.000	E7 000	20.075
other) Gain on derivative transactions	18,711 273,505	18,889 1,109,747	57,099 618,697	39,375 1,487,051
Foreign exchange variations on loans	273,505	1,109,747	010,097	1,467,051
and financing	203,383	79,772	403,915	80,368
Other revenues from foreign exchange		,	,	
variation and monetary restatements	63,193	106,719	122,463	209,409
Other financial revenues	5,896	27,851	20,829	55,739
Total	722,433	1,633,509	1,520,633	2,280,064
Financial expenses				
Loan, financing, debenture and				
financial lease charges	(253,955)	(235,682)	(547,898)	(449,577)
Foreign exchange loss on loans and	, , ,	, , ,	, , ,	, ,
financing	(54,619)	(251,247)	(114,906)	(424,227)
Loss on derivative transactions	(468,319)	(1,005,224)	(921,442)	(1,224,828)
Interest expense (financial institutions,				
provisions, trade accounts payable,	(= 4 0==)	(== 10.1)	(400,000)	(0= 0.40)
taxes and other)	(54,877)	(57,194)	(169,690)	(97,948)
Other expenses with foreign exchange	(150.040)	(150.754)	(004.054)	(010 170)
variation and monetary restatements	(152,649)	(156,754)	(294,854)	(310,170)
IOF, Pis, Cofins and other financial expenses	(44,073)	(98,935)	(94,695)	(162,693)
Total	(1,028,492)	(1,805,036)	(2,143,485)	(2,669,443)

27) INCOME AND SOCIAL CONTRIBUTION TAXES

The Company and its subsidiaries recognize income tax and social contribution on net income on a monthly accrual basis and pay taxes on an estimated amount based on a suspension or reduction trial

balance. Taxes calculated on income until quarterly financial statements are recorded in liabilities or assets, as applicable.

Reconciliation of tax expenses with standard rate

Reconciliation of the reported tax expense and the amount calculated by applying statutory tax rate of 34% (25% of income tax and 9% of social contribution) is shown below for the quarters ended June 30, 2016 and 2015.

	Company					
	Three-month periods ended Six-month periods end					
	06.30.16	06.30.15	06.30.16	06.30.15		
Income before taxes	840,040	1,020,213	2,275,759	1,860,642		
Income and social contribution tax						
expenses, at the tax rate of 34%	(285,614)	(346,872)	(773,758)	(632,618)		
Permanent and temporary differences						
Equity pickup, net of effects from interest						
on equity received and surplus value of						
the assets purchased attributed to the						
Company (Note 11)	43,087	41,821	153,129	111,334		
Unclaimed dividends and interest on						
equity	-	(6,552)	-	(6,552)		
Non-deductible expenses, gifts,						
incentives	(29,111)	(20,924)	(59,682)	(71,914)		
Tax benefit related to interest on equity						
allocated	129,540	175,100	312,120	175,100		
Other (additions) exclusions	1,554	7,030	10,158	13,543		
Tax debits (credits)	(140,544)	(150,397)	(358,033)	(411,107)		
Effective rate	16.7%	1170/	15 70/	22 10/		
Current income and social contribution	10.7%	14.7%	15.7%	22.1%		
taxes	6,149	(42,670)	(260,057)	(341,041)		
Deferred income and social contribution	0,140	(42,070)	(200,037)	(0+1,0+1)		
taxes	(146,693)	(107,727)	(97,976)	(70,066)		
	(1.10,000)	(101,121)	(37,370)	(, 0,000)		

Telefônica Brasil S. A.

NOTES TO THE QUARTERLY FINANCIAL STATEMENTS

Six-month period ended June 30, 2016

(In thousands of *Reais*, unless otherwise stated)

	Consolidated					
	Three-month	Three-month periods ended Six-month periods				
	06.30.16	06.30.15	06.30.16	06.30.15		
Income before taxes	941,427	1,083,081	2,500,115	2,029,095		
Income and social contribution tax	•	, ,	, ,	, ,		
expenses, at the tax rate of 34%	(320,085)	(368,248)	(850,039)	(689,892)		
Permanent and temporary differences	(,,	(,	()	(,,		
Equity pickup, net of effects from interest						
on equity received and surplus value of						
the assets purchased attributed to the						
Company (Note 11)	163	150	247	229		
Unclaimed dividends and interest on	100	100	4 71	225		
equity		(6,552)		(6,552)		
Non-deductible expenses, gifts,	_	(0,332)	_	(0,332)		
incentives	(20.270)	(22.061)	(61 555)	(74.761)		
	(29,370)	(23,061)	(61,555)	(74,761)		
Tax benefit related to interest on equity	100 E40	175 100	010 100	175 100		
allocated	129,540	175,100	312,120	175,100		
Other (additions) exclusions	(22,179)	9,346	16,838	16,316		
Tax debits (credits)	(241,931)	(213,265)	(582,389)	(579,560)		
Effective vote	0E 70/	10.70/	00.00/	00.00/		
Effective rate	25.7%	19.7%	23.3%	28.6%		
Current income and social contribution	(01.050)	(470 500)	(474 455)	(EC1 100)		
taxes	(61,359)	(170,589)	(474,455)	(561,189)		
Deferred income and social contribution	(400 570)	(40.070)	(4.07.00.4)	(40.074)		
taxes	(180,572)	(42,676)	(107,934)	(18,371)		

Deferred income and social contribution tax assets or liabilities on temporary differences are shown in Note 7.2.

28) EARNINGS PER SHARE

Basic and diluted earnings per share were calculated by dividing profit attributable to the Company's shareholders by the weighted average of the number of common and preferred shares outstanding during the year. There were no transactions that could generate any share issues until the disclosure of

consolidated quarterly financial statements; therefore, there are no adjustments of diluting effects inherent to any share issues.

The following table shows the calculation of earnings per share for the quarters ended June 30, 2016 and 2015:

	Company			
	Three-month periods ended		Six-month periods ended	
	06.30.16	06.30.15	06.30.16	06.30.15
Net income for the year attributable to shareholders:	699,496	869,816	1,917,726	1,449,535
Common shares	221,179	276,083	606,380	460,746
Preferred shares	478,317	593,733	1,311,346	988,789
Number of shares: Weighted average number of	1,688,694	1,455,482	1,688,694	1,290,294
outstanding common shares for the year Weighted average number of outstanding preferred shares for the	569,354	492,539	569,354	437,245
year	1,119,340	962,943	1,119,340	853,049
Basic and diluted earnings per share:				
Common shares	0.39	0.56	1.07	1.05
Preferred shares	0.43	0.62	1.17	1.16

29) RELATED PARTY TRANSACTIONS AND BALANCES

The main balances of assets and liabilities with related parties arises from transactions with companies related to the controlling group carried out at the prices and other commercial conditions agreed in contracts between the parties as follows:

- a) Fixed and mobile telephony services provided the Telefónica Group companies;
- b) Digital TV services provided by Media Networks Latino America;
- c) Lease and maintenance of safety equipment provided by Telefônica Inteligência e Segurança Brasil;

NOTES TO THE QUARTERLY FINANCIAL STATEMENTS

Six-month	period	ended	June	30,	2016
-----------	--------	-------	------	-----	------

(In thousands of Reais, unless oth	nerwise	stated)
------------------------------------	---------	---------

- d) Corporate services passed through at the cost effectively incurred for these services;
- e) Systems development and maintenance services provided by Telefónica Global Technology;
- f) international transmission infrastructure for several data circuits and roaming services provided by Telefónica International Wholesale Brasil, Telefónica International Wholesale Services Espanha and Telefónica USA;
- g) Administrative and management services (financial, property, accounting and human resources services) provided by Telefônica Serviços Empresariais do Brasil;
- h) Logistics operator, messenger and motorcycle courier services provided by Telefônica Transportes e Logística. The amounts for the year of 2015 refer to the period from January to October 2015, the month in which this company was acquired by TData;
- i) Content-related services provided by Terra Networks Brasil;
- j) Data communication services and integrated solutions provided by Telefónica International Wholesale Services Espanha and Telefónica USA;
- k) Long distance call and international roaming services provided by companies of Telefónica Group.
- I) Sundry expenses and costs to be reimbursed by companies of Telefónica Group.

m) Brand Fee for assignment of rights to use the brand paid to Telefónica;
n) Stock option plan for employees of the Company and its subsidiaries related to acquisition of Telefónica shares;
o) Cost Sharing Agreement (CSA) for digital-business related expenses reimbursed to Telefónica Internacional and Telefónica Digital.
p) Leases/rentals of Telefónica Group companies' buildings;
q) Financial Clearing House roaming, inflows of funds for payments and receipts arising from roaming operation between group companies operated by Telfisa.
r) Integrated e-learning, online education and training solutions.
s) Factoring transactions, credit facilities for services provided by the Group's suppliers.
t) Social investment in Fundação Telefônica, innovative use of technology to enhance learning and knowledge, contributing to personal and social development.
u) Contracts or agreements assigning user rights for cable ducts, optical fiber duct rental services, and right-of-way related occupancy agreements with several highway concessionaires provided by Companhia AIX.
v) Adquira Sourcing platform - online solution provided by Telefónica Compras Electrónicas to transact purchase and sale of all types of goods and services;
w) Digital media; marketing and sales, in-store and outdoor digital marketing services provided by Telefônica On The Spot Soluções Digitais Brasil; and

x) Sale/transfer of the Company's towers and customer portfolio to Towerco Latam Brasil.
The following table summarizes the consolidated balances with related parties:
Page. 59

NOTES TO THE QUARTERLY FINANCIAL STATEMENTS

Six-month period ended June 30, 2016

(In thousands of Reais, unless otherwise stated)

Balance Sheet - Assets

At 06/30/16 At 12/31/15

Non-current Non-current Current assets assets Current assets assets

Cash and

Type of cash

Companies transaction equivalents